STATE OF VIRGINIA BEFORE THE STATE CORPORATION COMMISSION

)	
Application of Virginia Electric and Power)	
Company for approval, certification and rate)	
adjustment under Section 56-585.1, Section 56-)	Case No. PUE-2007-00066
580.D, and Section 56-46.1 of the Code of)	
Virginia with regard to a carbon capture)	
compatible, clean-coal powered electric)	
generation facility)	

DIRECT TESTIMONY OF DAVID A. SCHLISSEL ON BEHALF OF THE SOUTHERN ENVIRONMENTAL LAW CENTER THE SIERRA CLUB THE CHESAPEAKE CLIMATE ACTION NETWORK

PUBLIC VERSION PROTECTED MATERIALS REDACTED

NOVEMBER 2, 2007

PUBLIC VERSION

Table of Contents

1.	Introduction	I
2.		ginia Power Has Not Adequately Considered The Risks
	Associated V	Vith Building A New Coal-Fired Generating Unit4
3.		ginia Power Has Not Adequately Considered The Risks Vith Future Federally Mandated Greenhouse Gas Reductions 9
4.	Further Incre	ginia Power Has Not Adequately Considered The Risk Of ases In The Estimated Cost Of The Wise County Plant Project
5.	•	y's Economic Analyses Do Not Show That The Proposed Wise Would Provide Power At A Reasonable Price51
6.		Vise County Plant Would Not Increase the Diversity in ginia Power's Generation Supply 59
7.	200 Basis Po	sion Should Not Grant Dominion Virginia Power An Additional bints On Its Return On Equity On The Basis Of The Claim That Would Be A Carbon Capture Compatible Power Plant 62
		List of Exhibits
Exhi	bit DAS-1:	Resume of David Schlissel
Exhi	bit DAS-2:	Summary of Senate Greenhouse Gas Cap-and-Trade Proposals in Current U.S. 110 th Congress
Exhi	bit DAS-3:	Climate Change and Power: Carbon Dioxide Emissions Costs and Electricity Resource Planning
Exhibit DAS-4:		New Mexico Public Regulation Commission June 2007 Order Adopting Standardized Carbon Emissions Cost for Integrated Resource Plans
Exhibit DAS-5:		Scenarios and Carbon Dioxide Emissions Costs from the <i>Assessment of U.S. Cap-and-Trade Proposals</i> recently issued by the MIT Joint Program on the Science and Policy of Global Change

Exhibit DAS-6: Increasing Construction Costs Could Hamper U.S. Utilities' Plans

to Build New Power Generation, Standard & Poor's Rating

Services, June 2007.

Exhibit DAS-7: Rising Utility Construction Costs: Sources and Impacts, the Brattle

Group, September 2007.

Exhibit DAS-8: CONFIDENTIAL – Break-Even Cost Analysis Using Dominion

Virginia Power Data

1	1.	Introduction
2	Q.	What is your name, position and business address?
3	A.	My name is David A. Schlissel. I am a Senior Consultant at Synapse Energy
4		Economics, Inc, 22 Pearl Street, Cambridge, MA 02139.
5	Q.	Please describe Synapse Energy Economics.
6	A.	Synapse Energy Economics ("Synapse") is a research and consulting firm
7		specializing in energy and environmental issues, including electric generation,
8		transmission and distribution system reliability, market power, electricity market
9		prices, stranded costs, efficiency, renewable energy, environmental quality, and
10		nuclear power.
11		Synapse's clients include state consumer advocates, public utilities commission
12		staff, attorneys general, environmental organizations, federal government and
13		utilities. A complete description of Synapse is available at our website,
14		www.synapse-energy.com.
15	Q.	Please summarize your educational background and recent work experience.
16	A.	I graduated from the Massachusetts Institute of Technology in 1968 with a
17		Bachelor of Science Degree in Engineering. In 1969, I received a Master of
18		Science Degree in Engineering from Stanford University. In 1973, I received a
19		Law Degree from Stanford University. In addition, I studied nuclear engineering
20		at the Massachusetts Institute of Technology during the years 1983-1986.
21		Since 1983 I have been retained by governmental bodies, publicly-owned utilities,
22		and private organizations in 28 states to prepare expert testimony and analyses on
23		engineering and economic issues related to electric utilities. My recent clients
24		have included the New Mexico Public Regulation Commission, the General Staff
25		of the Arkansas Public Service Commission, the Staff of the Arizona Corporation
26		Commission, the U.S. Department of Justice, the Commonwealth of
27		Massachusetts, the Attorneys General of the States of Massachusetts, Michigan,

1		New York, and Rhode Island, the General Electric Company, cities and towns in
2		Connecticut, New York and Virginia, state consumer advocates, and national and
3		local environmental organizations.
4		I have testified before state regulatory commissions in Arizona, New Jersey,
5		Connecticut, Kansas, Texas, New Mexico, New York, Vermont, North Carolina,
6		South Carolina, Maine, Illinois, Indiana, Ohio, Massachusetts, Missouri, Rhode
7		Island, Wisconsin, Iowa, South Dakota, Georgia, Minnesota, Michigan, Florida
8		and North Dakota and before an Atomic Safety & Licensing Board of the U.S.
9		Nuclear Regulatory Commission.
10		A copy of my current resume is attached as Exhibit DAS-1.
11	Q.	On whose behalf are you testifying in this case?
12	A.	I am testifying on behalf of the Southern Environmental Law Center, the Sierra
13		Club and the Chesapeake Climate Action Network.
14	Q.	Have you testified previously before this Commission?
15	A.	Yes. I testified in Case No. PUE-2005-00018.
16	Q.	What is the purpose of your testimony?
17	A.	Synapse was retained by the Southern Environmental Law Center, the Sierra Club
18		and the Chesapeake Climate Action Network to assist in its evaluation of the
19		Application of Virginia Electric and Power Company ("Dominion Virginia
20		Power" or "the Company") for authority to construct and operate a new coal-fired
21		circulating fluid bed ("CFB") power plant in Wise County, Virginia. ("the Wise
22		County Plant")
23		This testimony presents the results of our analyses.

1	Q.	Wer	e there other members of the Synapse staff who also assisted in the
2		anal	yses undertaken by Synapse as part of its evaluation of Dominion
3		Virg	inia Power's proposed Wise County Plant?
4	A.	Yes.	Dr. David White and Michael Drunsic also were members of our project
5		team	. Copies of their resumes are available at www.synapse-energy.com .
6	Q.	Pleas	se summarize your conclusions.
7	A.	Мус	conclusions are as follows:
8		1.	Dominion Virginia Power has not adequately considered the risks
9			associated with building a new coal-fired power plant in analyses of the
10			Wise County Plant.
11		2.	The most significant uncertainties and risks associated with the proposed
12			Wise County Plant are the potential for future federal restrictions on CO ₂
13			emissions and further increases in the project's capital cost.
14		3.	In particular, it is important for Dominion Virginia Power to justify the
15			Wise County Plant in light of coming federal regulation of greenhouse gas
16			emissions. It would be imprudent for the Company to continue its
17			participation in the Project without considering of CO ₂ prices in its
18			economic analyses. Instead, to reflect the uncertainties and risks, the
19			Company should use a range of possible CO ₂ prices such as the forecasts
20			presented by Synapse in this Case.
21		4.	The Company's economic analyses do not show that the proposed Wise
22			County Plant would provide power at a reasonable price as compared to
23			other alternatives.
24		5.	The Wise County Plant would not enable Dominion Virginia Power to
25			diversify its fuel mix.
26		6.	For these reasons, the State Corporation Commission should reject
27			Dominion Virginia Power application for a certificate of public

		Public - Protected Materials Redacted
1		convenience and necessity to construct and operate the proposed Wise
2		County Plant.
3		7. Even if it approves the Company's application to construct and operate the
4		Wise County Plant, the Commission should not grant Dominion Virginia
5		Power's request for an additional 200 basis points in its return on equity.
6	Q.	Please explain how you conducted your investigations in this proceeding.
7	A.	We have reviewed the application, testimony and exhibits filed by Dominion
8		Virginia Power in this case. In addition, we have participated in discovery. As
9		part of that work, we have reviewed the information and documents provided by
10		the Company in response to data requests submitted by our clients and by the
11		Attorney General. We also have reviewed public information related to the issues
12		addressed in Dominion Virginia Power application, testimony and exhibits and in
13		our testimony and exhibits.
14 15	2.	Dominion Virginia Power Has Not Adequately Considered The Risks Associated With Building A New Coal-Fired Generating Unit
16	Q.	Why is it important that Dominion Virginia Power consider risk when
17		evaluating the economics of building the proposed Wise County Plant?
18	A.	Risk and uncertainty are inherent in all enterprises. But the risks associated with
19		any options or plans need to be balanced against the expected benefits from each
20		such option or plan.
21		In particular, parties seeking to build new generating facilities and the associated
22		transmission face of a host of major uncertainties, including, for example, the
23		expected cost of the facility, future restrictions on emissions of carbon dioxide,
24		and future fuel prices. The risks and uncertainties associated with each of these
25		factors needs to be considered as part of the economic evaluation of whether to
26		pursue the proposed facility or other alternatives.

1	Q.	Have you seen any evidence that Dominion Virginia Power has adequately
2		considered risks and uncertainties in its evaluations of the proposed Wise
3		County Plant?
4		A. No. The Company's testimony contains a number of general statements
5		about the risks associated with increased reliance on oil and natural-gas but we
6		have not found any evidence that Dominion Virginia Power has considered the
7		risks associated with building a new baseload coal-fired generating unit. For
8		example, there is no evidence that the Company has considered any greenhouse
9		gas regulation costs in any economic analysis of the proposed Wise County Plant.
10		As I will discuss below, this is an extremely unrealistic and imprudent
11		assumption.
12		In addition, Dominion Virginia Power's economic analyses that we have
13		examined do not include any assessment of the uncertainty or risks associated
14		with higher capital costs.
15	Q.	Is it reasonable to expect that Dominion Virginia Power could reflect
16		uncertainty and risk in its economic analyses of whether to pursue The Wise
17		County Plant or alternatives?
18	A.	Yes. There are a number of ways that Dominion Virginia Power could have
19		considered uncertainty and risk. The most simple way would have been to
20		perform sensitivity analyses reflecting engineering type bounding in which the
21		key variables would be expected to vary by X% above or below their projected
22		values. In my experience, utilities regularly consider risk in this way.
23	Q.	Have other companies provided such analyses in their Integrated Resource
24		Plans or in the modeling analyses presented in support of requests to build
25		and operate new generating facilities?
26	A.	Yes. We have seen such sensitivity analyses in many of the power plant cases in
27		which we have been involved in recent years. This case is unique in that
28		Dominion Virginia Power has presented such a weak economic analysis in

Public -	Protected 1	Materials	Redacted
i uimic -	i i i otecteu i	viatei iais	Neuacieu

1		support of its application and has not even prepared modeling analyses that
2		examine whether the proposed Wise County Plant is part of a least or lowest cost
3		plan for ratepayers.
4	Q.	What are the most significant fossil plant-specific uncertainties and risks
5		associated with building new coal-fired generating plants like The Wise
6		County Plant?
7	A.	The most significant uncertainties and risks associated with new coal-fired
8		generating plants like the proposed the Wise County Plant are the potential for
9		future restrictions on CO2 emissions and the potential for further increases in the
10		project's capital cost. Other potential uncertainties and risks for new coal plants
11		include the potential for fuel supply disruptions that could affect plant operating
12		performance and fuel prices and the potential for increasing stringency of
13		regulations of current criteria pollutants.
14	Q.	Have any proposed coal-fired generating projects been cancelled as a result
15		of concern over increasing construction costs or the potential for federal
16		regulation of greenhouse gas emissions?
	A	Yes. A number of coal-fired power plant projects have been cancelled within the
17	A.	res. A number of coar-fired power plant projects have been cancelled within the
17 18	A.	past year, in part, because of concern over rising construction costs and climate
	A.	
18 19 20 21	A.	 past year, in part, because of concern over rising construction costs and climate change. For example: Tenaska Energy cancelled plans to build a coal-fired power plant in Nebraska because of rising steel and construction prices. According to the
18 19 20 21 22	A.	 past year, in part, because of concern over rising construction costs and climate change. For example: Tenaska Energy cancelled plans to build a coal-fired power plant in Nebraska because of rising steel and construction prices. According to the company's general manager of business development:
18 19 20 21	A.	 past year, in part, because of concern over rising construction costs and climate change. For example: Tenaska Energy cancelled plans to build a coal-fired power plant in Nebraska because of rising steel and construction prices. According to the
18 19 20 21 22 23 24	A.	 past year, in part, because of concern over rising construction costs and climate change. For example: Tenaska Energy cancelled plans to build a coal-fired power plant in Nebraska because of rising steel and construction prices. According to the company's general manager of business development: coal prices have gone up "dramatically" since Tenaska started
18 19 20 21 22 23 24	A.	past year, in part, because of concern over rising construction costs and climate change. For example: Tenaska Energy cancelled plans to build a coal-fired power plant in Nebraska because of rising steel and construction prices. According to the company's general manager of business development: coal prices have gone up "dramatically" since Tenaska started planning the project more than a year ago. And coal plants are largely built with steel, so there's the cost of the unit that we would build has gone up a lot At one point in
18 19 20 21 22 23 24	A.	past year, in part, because of concern over rising construction costs and climate change. For example: Tenaska Energy cancelled plans to build a coal-fired power plant in Nebraska because of rising steel and construction prices. According to the company's general manager of business development: coal prices have gone up "dramatically" since Tenaska started planning the project more than a year ago. And coal plants are largely built with steel, so there's the cost of the unit that we would build has gone up a lot At one point in our development, we had some of the steel and equipment at some
18 19 20 21 22 23	A.	past year, in part, because of concern over rising construction costs and climate change. For example: Tenaska Energy cancelled plans to build a coal-fired power plant in Nebraska because of rising steel and construction prices. According to the company's general manager of business development: coal prices have gone up "dramatically" since Tenaska started planning the project more than a year ago. And coal plants are largely built with steel, so there's the cost of the unit that we would build has gone up a lot At one point in

1

4

5

6

7

8

9

10

11

12

13

14 15

16

17

18

19

Public - Protected Materials Redacted

be produced because of those higher prices and equipment and it

2 just wouldn't be a prudent business decision to build it.¹ 3

- TXU cancelled 8 of 11 proposed coal-fired power plants, in large part because of concern over global warming and the potential for federal legislation restricting greenhouse gas emissions.²
 - Westar Energy announced in December 2006 that it was deferring site selection for a new 600 MW coal-fired power plant due to significant increases in the facility's estimated capital cost.
 - Tampa Electric just cancelled a proposed integrated gasification combined cycle plant ("IGCC") due to uncertainty related to CO2 regulations, particularly capture and sequestration issues, and the potential for related project cost increases. According to a press release, "Because of the economic risk of these factors to customers and investors, the company believes it should not proceed with an IGCC project at this time," although it remains steadfast in its support of IGCC as a critical component of future fuel diversity in Florida and the nation.
 - Four public power agencies suspended permitting activities for the coalfired Taylor Energy Center because of growing concerns about greenhouse gas emissions.³
- 20 Q. Have you seen any instance where a participant in a jointly-owned coal-fired power plant project has withdrawn because of concern over increasing 21 22 construction costs or potential CO₂ emissions costs?
- 23 Yes. Great River Energy ("GRE") just withdrew from the proposed Big Stone II A. 24 coal-fired power plant project in South Dakota. According to GRE, four factors contributed most prominently to the decision to withdraw, including uncertainty 25 26 about changes in environmental requirements and new technology and that fact that "The cost of Big Stone II has increased due to inflation and project delays." 27

See ww.greatriverenergy.com/press/news/091707_big_stone_ii.html.

¹ Available at www.swtimes.com/articles/2007/07/09/news/news02.prt.

² See www.marketwatch.com/news/story/txu-reversal-coal-plant-emissions.

³ See www.taylorenergycenter.org/s 16asp?n=40.

I	Q.	Have any proposed coal-fired generating projects been rejected by state
2		regulatory commissions due to concerns over increasing construction costs or
3		the potential for federal regulation of greenhouse gas emissions?
4	A.	Yes. Just since last December, proposed coal-fired power plant projects have
5		been rejected by the Oregon Public Utility Commission, , the Florida Public
6		Service Commission, and the Oklahoma Corporation Commission. The North
7		Carolina Utilities Commission rejected one of the two coal-fired plants proposed
8		by Duke Energy Carolinas for is Cliffside Project.
9		The decision of the Florida Public Service Commission in denying approval for
10		the 1,960 MW Glades Power Project was based on concern over the uncertainties
11		over plant costs, coal and natural gas prices, and future environmental costs,
12		including carbon allowance costs. ⁵ In addition, the Oklahoma Corporation
13		Commission has just voted to reject Public Service of Oklahoma's application to
14		build a new coal-fired power plant.
15	Q.	Is the Company aware that coal-fired power plant projects have been
16		cancelled or rejected as a result of risks and uncertainties associated with
17		carbon regulation and increasing construction costs?
18	A.	[REDACTED]
19		
20		
21 22		[REDACTED]
23		
24		6
25		
26		7

⁵ Order No. PSC-07-0557-FOF-EI, Docket No. 070098-EI, July 2, 2007.

Dominion Virginia Power Confidential Response to Interrogatory SELC 1-11(b), at the second unnumbered page.

Public - Protected Materials Redacted

1 Q. Is it important to evaluate the uncertainties and risks associated with 2 alternatives to the Wise County Plant Project as well? 3 A. Yes. The risks associated with building natural gas-fired alternatives include 4 potential CO₂ emissions costs, possible capital cost escalation and fuel price 5 uncertainty and volatility. 6 Renewable alternatives and energy efficiency also have some uncertainties and 7 risks. These include potential capital cost escalation, contract uncertainty and 8 customer participation uncertainty. 9 3. **Dominion Virginia Power Has Not Adequately Considered The Risks** Associated With Future Federally Mandated Greenhouse Gas 10 11 Reductions 12 Q. Is it prudent to expect that a policy to address climate change will be 13 implemented in the U.S. in a way that should be of concern to coal-dependent 14 utilities in the Midwest? 15 A. Yes. The prospect of global warming and the resultant widespread climate 16 changes has spurred international efforts to work towards a sustainable level of 17 greenhouse gas emissions. These international efforts are embodied in the United 18 Nations Framework Convention on Climate Change ("UNFCCC"), a treaty that 19 the U.S. ratified in 1992, along with almost every other country in the world. The 20 Kyoto Protocol, a supplement to the UNFCCC, establishes legally binding limits 21 on the greenhouse gas emissions of industrialized nations and economies in 22 transition. 23 Despite being the single largest contributor to global emissions of greenhouse 24 gases, the United States remains one of a very few industrialized nations that have not signed the Kyoto Protocol.⁸ Nevertheless, individual states, regional groups 25

⁷ <u>Id</u>, at the third unnumbered page.

As I use the terms "carbon dioxide regulation" and "greenhouse gas regulation" throughout our testimony, there is no difference. While I believe that the future regulation we discuss here will

Public - Protected Materials Redacted

1 of states, shareholders and corporations are making serious efforts and taking 2 significant steps towards reducing greenhouse gas emissions in the United States. 3 Efforts to pass federal legislation addressing carbon, though not yet successful, have gained ground in recent years. These developments, combined with the 4 5 growing scientific understanding of, and evidence of, climate change as outlined in Dr. Hausman's testimony, mean that establishing federal policy requiring 6 7 greenhouse gas emission reductions is just a matter of time. The question is not 8 whether the United States will develop a national policy addressing climate 9 change, but when and how. The electric sector will be a key component of any 10 regulatory or legislative approach to reducing greenhouse gas emissions both 11 because of this sector's contribution to national emissions and the comparative 12 ease of regulating large point sources. 13 There are, of course, important uncertainties with regard to the timing, the 14 emission limits, and many other details of what a carbon policy in the United 15 States will look like. 16 Q. If there are uncertainties with regard to such important details as timing, 17 emission limits and other details, why should a utility engage in the exercise 18 of forecasting greenhouse gas prices? 19 A. First of all, utilities are implicitly assuming a value for carbon allowance prices 20 whether they go to the effort of collecting all the relevant information and create a 21 price forecast, or whether they simply ignore future carbon regulation. In other 22 words, a utility that ignores future carbon regulations is implicitly assuming that 23 the allowance value will be zero. The question is whether it's appropriate to 24 assume zero or some other number. There is uncertainty in any type of utility

govern emissions of all types of greenhouse gases, not just carbon dioxide (" CO_2 "), for the purposes of our discussion we are chiefly concerned with emissions of carbon dioxide. Therefore, we use the terms "carbon dioxide regulation" and "greenhouse gas regulation" interchangeably. Similarly, the terms "carbon dioxide price," "greenhouse gas price" and "carbon price" are interchangeable.

Public - Protected Materials Redacted

1		forecasting and to write off the need to forecast carbon allowance prices because
2		of the uncertainties is not prudent.
3		For example, there are myriad uncertainties that utility planners have learned to
4		address in planning. These include randomly occurring generating unit outages,
5		load forecast error and demand fluctuations, and fuel price volatility and
6		uncertainty. These various uncertainties can be addressed through techniques
7		such as sensitivity and scenario analyses.
8	Q.	If the Wise County Plant were to be built, is carbon regulation an issue that
9		definitely could be addressed in the future, and at a reasonable cost, once the
10		timing and stringency of the regulation is known?
11	A.	No. Unlike for other power plant air emissions like sulfur dioxide and oxides of
12		nitrogen, there currently is no commercial or economical method for post-
13		combustion removal of carbon dioxide from supercritical pulverized coal plants.
14		Dominion Virginia Power agrees on this point, noting that
15 16 17 18 19 20		carbon capture technology is not commercially viable or available at the present time. Furthermore, the successful integration of all of the technologies needed for a commercial-scale carbon capture and sequestration system has yet even to be demonstrated. As a result, it is not currently feasible to construct a power plant with technology that can capture and store carbon emissions. ⁹
21		This conclusion is consistent with the general view in the electric industry.
22		Even if such technology were available, retrofitting an existing coal plant with the
23		technology for carbon capture and sequestration is expected to be very expensive,
24		increasing the cost of generating power at the plant by perhaps as much as 68 to
25		80 percent or higher.

Page 11

Direct Testimony of James K. Martin, at page 7, line 11.

Public - Protected Materials Redacted

1 Q. Do other utilities have opinions about whether and when greenhouse gas 2 regulation will come? 3 A. Yes. A number of utility executives have argued that mandatory federal 4 regulation of the emissions of greenhouse gases is inevitable. 5 For example, in April 2006, the Chairman of Duke Energy, Paul Anderson, stated: 6 From a business perspective, the need for mandatory federal policy 7 in the United States to manage greenhouse gases is both urgent and 8 real. In my view, voluntary actions will not get us where we need 9 to be. Until business leaders know what the rules will be – which 10 actions will be penalized and which will be rewarded – we will be unable to take the significant actions the issue requires.¹⁰ 11 12 Similarly, James Rogers, who was the CEO of Cinergy and is currently CEO of 13 Duke Energy, has publicly said "[I]n private, 80-85% of my peers think carbon 14 regulation is coming within ten years, but most sure don't want it now." 11 Mr. 15 Rogers also was quoted in a December 2005 Business Week article, as saying to 16 his utility colleagues, "If we stonewall this thing [carbon dioxide regulation] to 17 five years out, all of a sudden the cost to us and ultimately to our consumers can be gigantic."12 18 19 Not wanting carbon regulation from a utility perspective is understandable 20 because carbon price forecasting is not simple and easy, it makes resource 21 planning more difficult and is likely to change "business as usual." For many 22 utilities, including the Big Stone II Co-owners, that means that it is much more 23 difficult to justify building a pulverized coal plant. Regardless, it is imprudent to 24 ignore the risk.

Paul Anderson, Chairman, Duke Energy, "Being (and Staying in Business): Sustainability from a Corporate Leadership Perspective," April 6, 2006 speech to CERES Annual Conference, at: http://www.duke-energy.com/news/mediainfo/viewpoint/PAnderson CERES.pdf

[&]quot;The Greening of General Electric: A Lean, Clean Electric Machine," *The Economist*, December 10, 2005, at page 79.

[&]quot;The Race Against Climate Change," *Business Week*, December 12, 2005, online at http://businessweek.com/magazine/content/05_50/b3963401.htm.

1	Duke Energy is not alone in believing that carbon regulation is inevitable and,
2	indeed, some utilities are advocating for mandatory greenhouse gas reductions. In
3	a May 6, 2005, statement to the Climate Leaders Partners (a voluntary EPA-
4	industry partnership), John Rowe, Chair and CEO of Exelon stated, "At Exelon,
5	we accept that the science of global warming is overwhelming. We accept that
6	limitations on greenhouse gases emissions [sic] will prove necessary. Until those
7	limitations are adopted, we believe that business should take voluntary action to
8	begin the transition to a lower carbon future."
9	In fact, several electric utilities and electric generation companies have
10	incorporated assumptions about carbon regulation and costs into their long term
11	planning, and have set specific agendas to mitigate shareholder risks associated
12	with future U.S. carbon regulation policy. These utilities cite a variety of reasons
13	for incorporating risk of future carbon regulation as a risk factor in their resource
14	planning and evaluation, including scientific evidence of human-induced climate
15	change, the U.S. electric sector's contribution to emissions, and the magnitude of
16	the financial risk of future greenhouse gas regulation.
17	Duke Energy and FPL Group are participating in the high profile U.S. Climate
18	Action Partnership ("USCAP") which advocates for federal, mandatory
19	legislation of greenhouse gases. The six principles of this group are:
20	 Account for the global dimensions of climate change;
21	 Create incentives for technology innovation;
22	Be environmentally effective;
23	Create economic opportunity and advantage;
24	Be fair to sectors disproportionately impacted; and

1

Public - Protected Materials Redacted

• Reward early action. ¹³

2		Most significantly, USCAP has argued that CO ₂ emissions should be reduced by
3		60% to 80% by 2050. As I will discuss later, this is relatively the same goal as
4		many of the climate change bills that have been introduced in the current U.S.
5		Congress. ¹⁴
6		Some of the companies believe that there is a high likelihood of federal regulation
7		of greenhouse gas emissions within their planning period. For example,
8		Pacificorp states a 50% probability of a CO ₂ limit starting in 2010 and a 75%
9		probability starting in 2011. The Northwest Power and Conservation Council
10		models a 67% probability of federal regulation in the twenty-year planning period
11		ending 2025 in its resource plan. Northwest Energy states that CO_2 taxes "are no
12		longer a remote possibility." ¹⁵
13		Even those in the electric industry who oppose mandatory limits on greenhouse
14		gas regulation believe that regulation is inevitable. David Ratcliffe, CEO of
15		Southern Company, a predominantly coal-fired utility that opposes mandatory
16		limits, said at a March 29, 2006, press briefing that "There certainly is enough
17		public pressure and enough Congressional discussion that it is likely we will see
18		some form of regulation, some sort of legislation around carbon." ¹⁶
19	Q.	Why would electric utilities, in particular, be concerned about future carbon
20		regulation?
21	A.	Electricity generation is very carbon-intensive. Electric utilities are likely to be
22		one of the first, if not the first, industries subject to carbon regulation because of
23		the relative ease in regulating stationary sources as opposed to mobile sources
24		(automobiles) and because electricity generation represents a significant portion

A Call for Action, at page 7, available at www.us-cap.org.

www.us-cap.org.

Northwest Energy 2005 Electric Default Supply Resource Procurement Plan, December 20, 2005; Volume 1, p. 4.

Public - Protected Materials Redacted

1 of total U.S. greenhouse gas emissions. A new generating facility may have a 2 book life of twenty to forty years, but in practice, the utility may expect that that 3 asset will have an operating life of 50 years or more. By adding new plants, especially new coal plants, a utility is essentially locking-in a large quantity of 4 5 carbon dioxide emissions for decades to come. In general, electric utilities are 6 increasingly aware that the fact that we do not currently have federal greenhouse 7 gas regulation is irrelevant to the issue of whether we will in the future, and that 8 new plant investment decisions are extremely sensitive to the expected cost of 9 greenhouse gas regulation throughout the life of the facility. 10 Q. How does Dominion Virginia Power view the prospects for carbon 11 regulation? 12 [REDACTED] A. 13 14 [REDACTED] 15 17 16 17 An April 2007 presentation to the Company's senior management subsequently 18 reported that: 19 20 21 22 23 [REDACTED] 24 25 26 18 27

Quoted in "U.S. Utilities Urge Congress to Establish CO2 Limits," Bloomberg.com, http://www.bloomberg.com/apps/news?pid=10000103&sid=a75A1ADJv8cs&refer=us

Dominion Virginia Power Confidential Response to Question SELC 1-2(c), at page 1.

Dominion Virginia Power Confidential Response to Question SELC 1-5(b), at page 3.

Public - Protected Materials Redacted

1		
2		
3		[REDACTED]
4		
5		19
6	Q.	Do you agree with Dominion Virginia Power assessment of the potential for
7		federal regulation of greenhouse gas emissions?
8	A.	We at Synapse believe that it is not a question of "if" with regards to federal
9		regulation of greenhouse gas emissions but rather a question of "when." However,
10		we also agree that there are uncertainties as to the design, timing and details of the
11		CO ₂ regulations that ultimately will be adopted and implemented.
12	Q.	What mandatory greenhouse gas emissions reductions programs have begun
13		to be examined in the U.S. federal government?
14	A.	To date, the U.S. government has not required greenhouse gas emission
15		reductions. However, a number of legislative initiatives for mandatory emissions
16		reduction proposals have been introduced in Congress. These proposals establish
17		carbon dioxide emission trajectories below the projected business-as-usual
18		emission trajectories, and they generally rely on market-based mechanisms (such
19		as cap and trade programs) for achieving the targets. The proposals also include
20		various provisions to spur technology innovation, as well as details pertaining to
21		offsets, allowance allocation, restrictions on allowance prices and other issues.
22		Some of the federal proposals that would require greenhouse gas emission
23		reductions that had been submitted in Congress are summarized in Table 1
24		below. ²⁰

Table 1 is an updated version of Table ES-1 on page 5 of Exhibit DAS-3.

^{19 &}lt;u>Id</u>, at page 17.

Public - Protected Materials Redacted

Summary of Mandatory Emissions Targets in Proposals Discussed in $Congress^{21}$ Table 1.

Proposed National Policy	Title or Description	Year Proposed	Emission Targets	Sectors Covered
McCain Lieberman S.139	Climate Stewardship Act	2003	Cap at 2000 levels 2010-2015. Cap at 1990 levels beyond 2015.	Economy-wide, large emitting sources
McCain Lieberman SA 2028	Climate Stewardship Act	2003	Cap at 2000 levels	Economy-wide, large emitting sources
McCain Lieberman S 1151	Climate Stewardship and Innovation Act	2005	Cap at 2000 levels	Economy-wide, large emitting sources
National Commission on Energy Policy (basis for Bingaman- Domenici legislative work)	Greenhouse Gas Intensity Reduction Goals	2005	Reduce GHG intensity by 2.4%/yr 2010-2019 and by 2.8%/yr 2020-2025. Safety-valve on allowance price	Economy-wide, large emitting sources
Jeffords S. 150	Multi-pollutant legislation	2005	2.050 billion tons beginning 2010	Existing and new fossil-fuel fired electric generating plants > 15 MW
Carper S. 843	Clean Air Planning Act	2005	2006 levels (2.655 billion tons CO ₂) starting in 2009, 2001 levels (2.454 billion tons CO ₂) starting in 2013.	Existing and new fossil-fuel fired, nuclear, and renewable electric generating plants > 25 MW
Feinstein	Strong Economy and Climate Protection Act	2006	Stabilize emissions through 2010; 0.5% cut per year from 2011-15; 1% cut per year from 2016-2020. Total goal would be 7.25% below current levels.	Economy-wide, large emitting sources
Rep. Udall - Rep. Petri	Keep America Competitive Global Warming Policy Act	2006	Establishes prospective baseline for greenhouse gas emissions, with safety valve.	Energy and energy- intensive industries
Carper S.2724	Clean Air Planning Act	2006	2006 levels by 2010, 2001 levels by 2015	Existing and new fossil-fuel fired, nuclear, and renewable electric generating plants > 25 MW
Kerry and Snowe S.4039	Global Warming Reduction Act	2006	No later than 2010, begin to reduce U.S. emissions to 65% below 2000 levels by 2050	Not specified

²¹ More detailed summaries of the bills that have been introduced in the U.S. Senate in the 110th Congress are presented in Exhibit DAS-2.

Public - Protected Materials Redacted

Tublic - Trotected Waterials Redacted				
Waxman H.R. 5642	Safe Climate Act	2006	2010 – not to exceed 2009 level, annual reduction of 2% per year until 2020, annual reduction of 5% thereafter	Not specified
Jeffords S. 3698	Global Warming Pollution Reduction Act	2006	1990 levels by 2020, 80% below 1990 levels by 2050	Economy-wide
Feinstein- Carper S.317	Electric Utility Cap & Trade Act	2007	2006 level by 2011, 2001 level by 2015, 1%/year reduction from 2016-2019, 1.5%/year reduction starting in 2020	Electricity sector
Kerry-Snowe	Global Warming Reduction Act	2007	2010 level from 2010-2019, 1990 level from 2020-2029, 2.5%/year reductions from 2020-2029, 3.5%/year reduction from 2030-2050, 65% below 2000 level in 2050	Economy-wide
McCain-Lieberman S.280	Climate Stewardship and Innovation Act	2007	2004 level in 2012, 1990 level in 2020, 20% below 1990 level in 2030, 60% below 1990 level in 2050	Economy-wide
Sanders-Boxer S.309	Global Warming Pollution Reduction Act	2007	2%/year reduction from 2010 to 2020, 1990 level in 2020, 27% below 1990 level in 2030, 53% below 1990 level in 2040, 80% below 1990 level in 2050	Economy-wide
Olver, et al HR 620	Climate Stewardship Act	2007	Cap at 2006 level by 2012, 1%/year reduction from 2013-2020, 3%/year reduction from 2021-2030, 5%/year reduction from 2031-2050, equivalent to 70% below 1990 level by 2050	US national
Bingaman–Specter S.1766	Low Carbon Economy Act	2007	2012 levels in 2012, 2006 levels in 2020, 1990 levels by 2030. President may set further goals ≥60% below 2006 levels by 2050 contingent upon international effort	Economy-wide

1

2

3

4

5

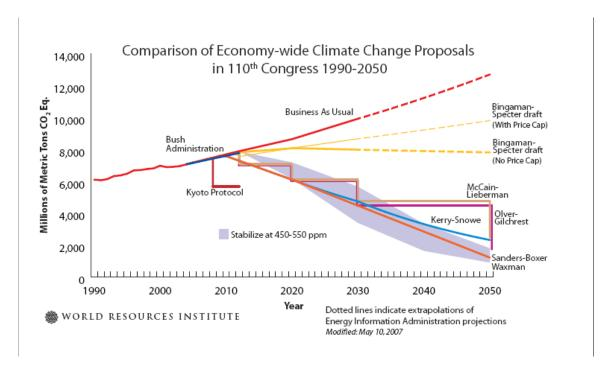
6

In addition, Senators Lieberman and Warner have issued a set of discussion princDominion Virginia Poweres for proposed greenhouse gas legislation. This legislation would mandate 2005 emission levels in 2012, 10% below 2005 levels by 2020, 30% below 2005 levels by 2030, 50% below 2005 levels by 2040, and 70% below 2005 levels by 2050.

The emissions levels that would be mandated by the bills that have been introduced in the current Congress are shown in Figure 1 below:

Public - Protected Materials Redacted

Figure 1: Emissions Reductions Required under Climate Change Bills in Current US Congress



The shaded area in Figure 1 above represents the 60% to 80% range of emission reductions from current levels that many now believe will be necessary to stabilize atmospheric CO₂ concentrations by the middle of this century.

- Q. Is it reasonable to believe that the prospects for passage of federal legislation for the regulation of greenhouse gas emissions have improved as a result of last November's federal elections?
- A. Yes. As shown by the number of proposals being introduced in Congress and public statements of support for taking action, there certainly are an increasing numbers of legislators who are inclined to support passage of legislation to regulate the emissions of greenhouse gases.

Nevertheless, my conclusion that significant greenhouse gas regulation in the U.S. is inevitable is not based on the results of any single election or on the fate of any single bill introduced in Congress.

1	Ο.	Are individual states also taking actions to reduce greenhouse gas e	missions?

- A. Yes. A number of states are taking significant actions to reduce greenhouse gas
 emissions.
- For example, Table 2 below lists the emission reduction goals that have been adopted by states in the U.S. Regional action also has been taken in the Northeast
- 6 and Western regions of the nation.

Public - Protected Materials Redacted

Table 2: Announced State and Regional Greenhouse Gas Emission Reduction Goals

State	GHG Reduction Goal	Western Climate Initiative member (15% below 2005 levels by 2020)	Regional Greenhouse Gas Initiative member (Cap at current levels 2009- 2015, reduce this by 10% by 2019)
Arizona	2000 levels by 2020;	yes	
California	50% below 2000 levels by 2040 2000 levels by 2010; 1990 levels by 2020; 80% below 1990 levels by 2050	yes	
Connecticut	1990 levels by 2010; 10% below 1990 levels by 2020; 75-85% below 2001 levels in the long term		yes
Delaware			yes
Florida	2000 levels by 2017, 1990 levels by 2025, and 80 percent below 1990 levels by 2050		
Hawaii	1990 levels by 2020		
Illinois	1990 levels by 2020; 60% below 1990 levels by 2050		
Maine	1990 levels by 2010; 10% below 1990 levels by 2020; 75-80% below 2003 levels in the long term		yes
Maryland	in the long term		yes
Massachusetts	1990 levels by 2010; 10% below 1990 levels by 2020; 75-85% below 1990 levels		yes
Minnesota	in the long term 15% by 2015, 30% by 2025, 80% by 2050		
New Hampshire	1990 levels by 2010; 10% below 1990 levels by 2020; 75-85% below 2001 levels in the long term		yes
New Jersey	1990 levels by 2020; 80% below 2006 levels by 2050		yes
New Mexico	2000 levels by 2012; 10% below 2000 levels by 2020; 75% below 2000 levels by 2050	yes	
New York	5% below 1990 levels by 2010; 10% below 1990 levels by 2020		yes
Oregon	Stabilize by 2010; 10% below 1990 levels by 2020; 75% below 1990 levels by 2050	yes	
Rhode Island	1990 levels by 2010; 10% below 1990 levels by 2020; 75-80% below 2001 levels in the long term		yes
Utah	4000 1	yes	
Vermont	1990 levels by 2010; 10% below 1990 levels by 2020; 75-85% below 2001 levels in the long term		yes
Washington	1990 levels by 2020; 25% below 1990 levels by 2035; 50% below 1990 levels by 2050	yes	

3

1 2

Public - Protected Materials Redacted

1 Q. Have recent polls indicated that the American people are increasingly in 2 favor of government action to address global warming concerns? 3 A. Yes. A summer 2006 poll by Zogby International showed that an overwhelming 4 majority of Americans are more convinced that global warming is happening than 5 they were even two years ago. In addition, Americans also are connecting intense 6 weather events like Hurricane Katrina and heat waves to global warming.²² 7 Indeed, the poll found that 74% of all respondents, including 87% of Democrats, 8 56% of Republicans and 82% of Independents, believe that we are experiencing 9 the effects of global warming. 10 The poll also indicated that there is strong support for measures to require major 11 industries to reduce their greenhouse gas emissions to improve the environment 12 without harming the economy -72% of likely voters agreed such measures should be taken.²³ 13 14 Other recent polls reported similar results. For example, a recent Stanford 15 University/Associated Press poll found that 84 percent of Americans believe that global warming is occurring, with 52 percent expecting the world's natural 16 environment to be in worse shape in ten years than it is now.²⁴ Eighty-four 17 18 percent of Americans want a great deal or a lot to be done to help the environment 19 during the next year by President Bush, the Congress, American businesses and/or 20 the American public. This represents ninety-two percent of Democrats and 21 seventy-seven percent of Republicans. 22 At the same time, according to a recent public opinion survey for the 23 Massachusetts Institute of Technology, Americans now rank climate change as 24 the country's most pressing environmental problem—a dramatic shift from three

²² "Americans Link Hurricane Katrina and Heat Wave to Global Warming," Zogby International, August 21, 2006, available at www.zogby.com/news.

²³

²⁴

The Second Annual "America's Report Card on the Environment" Survey by the Woods Institute for the Environment at Stanford University in collaboration with The Associated Press, September 25, 2007.

Public - Protected Materials Redacted

- years ago, when they ranked climate change sixth out of 10 environmental concerns. Almost three-quarters of the respondents felt the government should do more to deal with global warming, and individuals were willing to spend their own money to help.
- Q. What CO₂ prices has Dominion Virginia Power used in its analyses of the
 proposed Wise County Plant?
- 7 A. Dominion Virginia Power did not assume any annual carbon or CO₂ emissions 8 cost in the economic analysis discussed by Company witness Martin.
- 9 Q. Is it prudent and reasonable to assume no CO₂ emissions allowance prices in analyses justifying the addition of new fossil-fuel fired power plants?
- 11 A. No. It is not prudent to project that there will be no regulation of greenhouse gas
 12 emissions at any point over the next thirty or more years. As I have discussed
 13 above, federal regulation of greenhouse gas emissions is highly likely in the near
 14 future. States also have started to take actions to reduce greenhouse gas emissions
 15 both on their own and as part of regional initiatives.
- Q. Does Dominion Virginia Power discuss in its Application what its total greenhouse gas emissions will be if its adds the Wise County Plant to its generation mix, as its proposes?
- 19 A. No.

-

MIT Carbon Sequestration Initiative, 2006 Survey, http://sequestration.mit.edu/research/survey2006.html

1	Q.	Have you seen any projections of what Dominion Vin	rginia Power forecasts
2		will be its total annual CO ₂ emissions after the Wise	County Plant begins
3		commercial operations?	
4	A.	Yes. The Company projects that its CO2 emissions wil	1
5		[REDACTED]	26
6	Q.	How does the trend in future Dominion Virginia Pov	wer emissions levels
7		compare to the emissions target levels in the bills that	t have been introduced
8		in the current U.S. Congress?	
9	A.	The numbers in the previous answer suggest that the Co	ompany is projecting that
10		its CO ₂ emissions [REDACTED]	while the
11		climate change proposals currently being considered in	the U.S. Congress would
12		mandate substantial reductions in emissions by that year	r.
13	Q.	By how much would Dominion Virginia Power have	to reduce its CO ₂
14		emissions to reach 1990 levels by 2020?	
15	A.		
16		[REDACTED]	27
17			
18			
19	Q.	Has Dominion Virginia Power developed any projec	tion of future CO ₂
20		emissions allowance prices?	
21	A.	Yes. The Company has developed a	[REDACTED]
22			28

²⁶ Dominion Virginia Power Confidential Response to Question SELC 1-5(b), at page 22.

²⁷

<u>Id.</u> Dominion Virginia Power Confidential Response to Question SELC 1-2(a), at page 2.

- 1 Q. Is this a reasonable forecast to use for resource planning?
- 2 A. No. First, it is too low considering the proposals that are currently under review in
- Congress. Second, given all of the uncertainties it would be prudent to review a
- 4 wide range of forecasts, not just a single price trajectory.
- 5 Q. Has Synapse developed a carbon price forecast that would assist the
- 6 Commission in evaluating the proposed the Wise County Plant?
- 7 A. Yes. Synapse's forecast of future carbon dioxide emissions prices are presented in
- Figure 2 below.

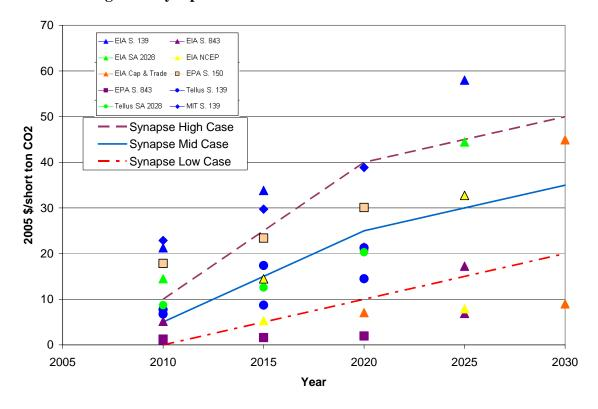
1

2

6

Public - Protected Materials Redacted

Figure 2. Synapse Carbon Dioxide Prices



3 Q. What is Synapse's carbon price forecast on a levelized basis?

4 A. Synapse's forecast, levelized²⁹ over 20 years, 2011 – 2030, is provided in Table 3 below.

Table 3: Synapse's Levelized Carbon Price Forecast (2005\$/ton of CO₂)

Low Case	Mid Case	High Case
\$8.23	\$19.83	\$31.43

- Q. When were the Synapse CO₂ emission allowance price forecasts shown in
 Figure 2 developed?
- 9 A. The Synapse CO₂ emission allowance price forecasts were developed in the Spring of 2006.

Public - Protected Materials Redacted

1	Q.	How were these CO ₂ price forecasts developed?
2	A.	The basis for the Synapse CO ₂ price forecasts is described in detail in Exhibit
3		DAS-3, starting on page 41 of 63.
4		In general, the price forecasts were based, in part, on the results of economic
5		analyses of individual bills that had been submitted in the 108th and 109th
6		Congresses. We also considered the likely impacts of state, regional and
7		international actions, the potential for offsets and credits, and the likely future
8		trajectories of both emissions constraints and technological program.
9	Q.	Are the Synapse CO ₂ price forecasts shown in Figure 2 based on any
10		independent modeling?
11	A.	Yes. Although Synapse did not perform any new modeling to develop our CO ₂
12		price forecasts, our CO2 price forecasts were based on the results of independent
13		modeling prepared at the Massachusetts Institute of Technology ("MIT"), the
14		Energy Information Administration of the Department of Energy ("EIA"), Tellus,
15		and the U.S. Environmental Protection Agency ("EPA"). 30
16	Q.	Do the triangles, squares, circles and diamond shapes in Figure 2 above
17		reflect the results of all of the scenarios examined in the MIT, EIA, EPA and
18		Tellus analyses upon which Synapse relied?
19	A.	As a general rule, Synapse focused our attention either on the modeler's primary
20		scenario or on the presented high and low scenarios to bracket the range of
21		results.
22		For example, the blue triangles in Figure 2 represent the results from EIA's
23		modeling of the 2003 McCain Lieberman bill, S.139. Synapse used the results
24		from EIA's primary case which reflected the bill's provisions that allowed: (a)

25

allowance banking; (b) use of up to 15 percent offsets in Phase 1 (2010-2015) and

A value that is "levelized" is the present value of the total cost converted to equal annual payments. Costs are levelized in real dollars (i.e., adjusted to remove the impact of inflation).

Public - Protected Materials Redacted

1 up to 10 percent offsets in Phase II (2016 and later years). The S.139 case also 2 assumed commercial availability of advanced nuclear plants and of geological 3 carbon sequestration technologies in the electric power industry. 4 Similarly, the blue diamonds in Figure 2 represent the results from MIT's 5 modeling of the same 2003 McCain Lieberman bill, S.139. MIT examined 14 6 scenarios which considered the impact of factors such as the tightening of the cap 7 in Phase II, allowance banking, availability of outside credits, and assumptions 8 about GDP and emissions growth. Synapse included the results from Scenario 7 9 which included allowance banking and zero-cost credits, which effectively 10 relaxed the cap by 15% and 10% in Phase I and Phase II, respectively. Synapse 11 selected this scenario as the closest to the S.139 legislative proposal since it 12 assumed that the cap was tightened in a second phase, as in Senate Bill 139. 13 At the same time, some of the studies only included a single scenario representing 14 the specific features of the legislative proposal being analyzed. For example, SA 15 2028, the Amended McCain Lieberman bill set the emissions cap at constant 2000 levels and allowed for 15 percent of the carbon emission reductions to be met 16 17 through offsets from non-covered sectors, carbon sequestration and qualified 18 international sources. EIA presented one scenario in its table for this policy. The 19 results from this scenario are presented in the green triangles in Figure 2. 20 Q. Do you believe that technological improvements and policy designs will 21 reduce the cost of CO_2 emissions? 22 A. Yes. Exhibit DAS-3 identifies a number of factors that will affect projected 23 allowance prices. These factors include: the base case emissions forecast; 24 whether there are complimentary policies such as aggressive investments in 25 energy efficiency and renewable energy independent of the emissions allowance 26 market; the policy implementation timeline; the reduction targets in a proposal; 27 program flexibility involving the inclusion of offsets (perhaps international) and

Page 28

See Table 6.2 on page 42 of 63 of Exhibit DAS-3.

Public - Protected Materials Redacted allowance banking: technological progress; and emissions co-benefits ³¹ In

1		allowance banking; technological progress; and emissions co-benefits.
2		particular, Synapse anticipates that technological innovation will temper
3		allowance prices in the out years of our forecast.
4	Q.	Could carbon capture and sequestration be a technological innovation that
5		might temper or even put a ceiling on CO ₂ emissions allowance prices?
6	A.	Yes.
7	Q.	Does Dominion Virginia Power see carbon capture technology as a currently
8		commercially viable way to mitigate CO ₂ emissions from pulverized coal
9		plants like the Wise County Plant?
10	A.	No. As I noted earlier, Dominion Virginia Power has concluded that "carbon
11		capture technology is not commercially viable or available at the present time."32
12	Q.	Do you agree with this assessment?
13	A.	Yes. I agree with this view of the current status of carbon capture and
14		sequestration technology although I would note that there is some experience with
15		the piping of CO2 gas for enhanced oil recovery and industrial use in certain
16		geographical areas.
17	Q.	Is there any consensus when carbon capture and sequestration technology
18		will become commercially viable for plants like the Wise County Plant?
19	A.	No. I have seen estimates that carbon capture and sequestration technology may
20		be proven and commercially viable from as early as 2015 to 2030 or later. For
21		example, the February 2007 Future of Coal study from the Massachusetts
22		Institute of Technology:
23		Many years of development and demonstration will be required to
24		prepare for its successful, large scale adoption in the U.S. and
25		elsewhere. A rushed attempt at CCS [carbon capture and

Exhibit DAS-3, at pages 46 to 49 of 63. Direct Testimony of James K. Martin, at page 7, line 11. 32

³¹

5

6

7

8

9

10

11

12

13

14

15

16

17

18

19

20

21

22

23

24

Public - Protected Materials Redacted

1	sequestration] implementation in the face of urgent climate
2	concerns could lead to excess cost and heightened local
3	environmental concerns, potentially lead to long delays in
4	implementation of this important option. ³³

Q. What are the currently estimated costs for carbon capture and sequestration at pulverized coal facilities?

A. Hope has been expressed concerning potential technological improvements and learning curve effects that might reduce the estimated cost of carbon capture and sequestration. However, I have seen recent studies by objective sources that estimate that the cost of carbon capture and sequestration could increase the cost of producing electricity at coal-fired power plants by 60-80 percent, on a \$/MWh basis. For example, a very recent study by the National Energy Technology Laboratory ("NETL") projects that the cost of carbon capture and sequestration would be \$75/tonne³⁴ of CO₂ avoided, in 2007 dollars, for pulverized coal plants.³⁵ This translates in to \$65/ton of CO₂ avoided, in 2005 dollars.

The March 2007 "Future of Coal Study" from the Massachusetts Institute of Technology estimated that the cost of carbon capture and sequestration would be about \$28/ton although it also acknowledged that there was uncertainty in that figure.³⁶ The tables in that study also indicated significantly higher costs for carbon capture for pulverized coal facilities, in the range of about \$40/ton and higher.³⁷

However, even when the technology for CO₂ capture matures, there will always be significant regional variations in the cost of storage due to the proximity and quality of storage sites.

37 <u>Id</u>, at page 19.

The Future of Coal, Options for a Carbon-Constrained World, an InterdiscDominion Virginia Powerinary MIT Study, February 2007, at page 15.

A tonne or metric ton is a measurement of mass equal to 1,000 kilograms or 1.1 tons.

Cost and Performance Baseline for Fossil Energy Plants, National Energy Technology Laboratory, Revised August 2007, at page 27.

The Future of Coal, Options for a Carbon-Constrained World, Massachusetts Institute of Technology, March 2007, at page xi.

Public - Protected Materials Redacted

1 Q. Have you seen any Company estimates of what it would cost to add carbon 2 capture and sequestration technologies to the proposed the Wise County 3 Plant? 4 A. 5 [REDACTED] 6 38 7 8 Q. Does Dominion Virginia Power reflect any costs associated with employing 9 carbon capture and sequestration technologies in any of its economic 10 analyses of The Wise County Plant? 11 A. No. 12 Has Dominion Virginia Power included any carbon capture and Q. 13 sequestration equipment or features in the current design or cost estimate for 14 **The Wise County Plant?** 15 No. A. 16 Q. Has Dominion Virginia Power reflected in its economic analyses any of the 17 performance penalties that can be expected to be experienced as a result of 18 the addition and use of carbon capture and sequestration technologies at The 19 **Wise County Plant?** 20 No. Recent studies, such as the 2007 study by the National Energy Technology A. 21 Laboratory, project that the output of a coal plant could be reduced by between 10 22 percent and 29 percent as a result of the addition of carbon capture and 23 sequestration technologies. However, Dominion Virginia Power has not included 24 any such performance penalties in the economic analyses we have reviewed.

Dominion Virginia Power Confidential Response to Question SELC 1-5(b), at page 46.

1	Q.	Do the Synapse CO ₂ price forecasts reflect the potential for the inclusion of
2		domestic offsets and, perhaps, international offsets in U.S. carbon regulation
3		policy?

- A. Yes. Even the Synapse high CO₂ price forecast is consistent with, and in some cases lower than, the results of studies that assume the use of some levels of offsets to meet mandated emission limits. For example, as shown in Figure 6 the highest price scenarios in the years 2015, 2020 and 2025 were taken from the EIA and MIT modeling of the original and the amended McCain-Lieberman proposals. Each of the prices for these scenarios shown in Figure 2 reflects the allowed use of offsets.
- 11 Q. How do the Synapse CO₂ price forecasts compare to the Company's CO₂
 12 price forecast?
- 13 A. The Synapse CO₂ price forecasts and the long-term Dominion Virginia Power
 14 CO₂ price forecast provided in response to Question SELC 1-2(a) are shown in
 15 Figure 3 below:

3

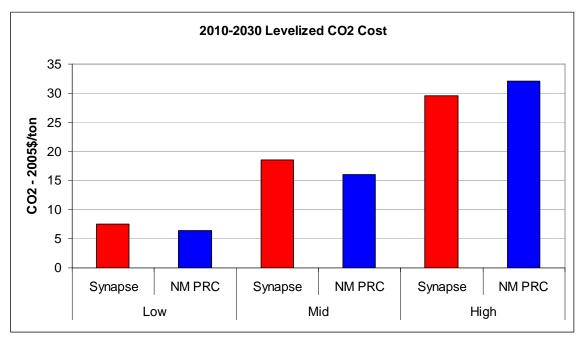
Public - Protected Materials Redacted

Figure 3: Synapse and Dominion Virginia Power CO₂ Price Forecasts ³⁹[CONFIDENTIAL]

4		[REDACTED]
5		
6	Q.	Have you seen any recent independent forecasts of future CO ₂ emissions
7		prices that are similar to the Synapse forecast?
8	A.	Yes. The Synapse CO ₂ emissions allowance price forecasts compare favorably
9		to recent forecasts of future CO2 prices used in resource planning analyses.
10		For example, last June the New Mexico Public Regulation Commission ordered
11		that utilities should consider a range of CO ₂ prices in their resource planning. ⁴⁰
12		This range runs from \$8 to \$40 per metric ton, beginning in 2010 and increasing
13		at the overall 2.5 percent rate of inflation. Figure 4 below shows that the New
14		Mexico Commission's CO ₂ prices are extremely close to the Synapse price
15		forecasts on a levelized basis.

Source Data provided in Dominion Virginia Power's Confidential Response to SELC 1-2(a). A copy of this Order is included as Exhibit DAS-4.

Figure 4: CO₂ Price Scenarios – Synapse & 2007 NM Public Regulation Commission



3

4

5

6

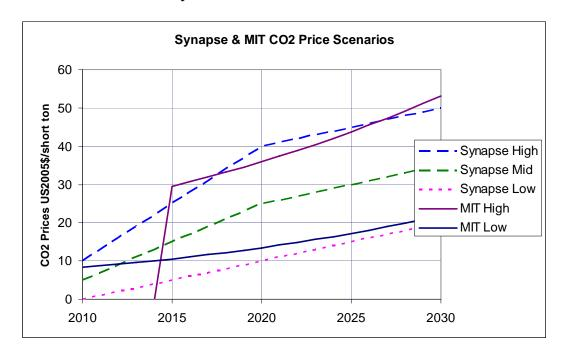
7

1

2

Similarly, the recent MIT study on *The Future of Coal* contained a set of assumptions about high and low future CO₂ emission allowance price. Figure 5 below shows that the CO₂ price trajectories in the MIT study are very close to the high and low Synapse forecasts.

Figure 5: CO₂ Price Scenarios – Synapse & MIT March 2007 Future of Coal Study



3

4

5

6

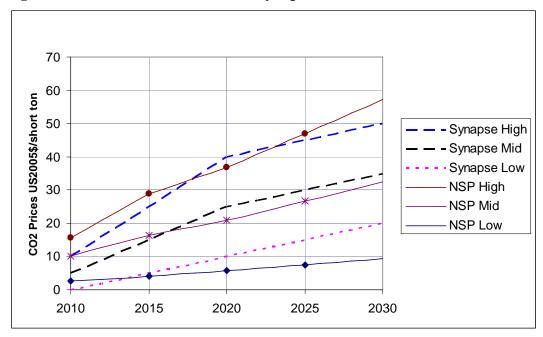
7

1

2

At the same time, in its recently completed Integrated Resource Planning process, Nova Scotia Power used CO₂ prices that were developed by Natsource. Figure 6 below shows that the CO₂ prices used by Nova Scotia Power are very similar to the Synapse price forecasts.

Figure 6: CO₂ Price Scenarios – Synapse & Nova Scotia Power IRP



A.

Q. Do you believe that the Synapse CO_2 price forecasts remain valid despite being based, in part, on analyses from 2003-2005 which examined legislation that was proposed in past Congresses?

Yes. Synapse believes it is important for the Commission to rely on the most current information available about future CO₂ emission allowance prices, as long as that information is objective and credible. The analyses upon which Synapse relied when we developed our CO₂ price forecasts were the most recent analyses and technical information available when Synapse developed its CO₂ price forecasts in the Spring of 2006. However, new information shows that our CO₂ prices remain valid even though the original bills that comprised part of the basis for the forecasts expired at the end of the Congress in which they were introduced.

Most importantly, many of the new greenhouse gas regulation bills that have been introduced in Congress are significantly more stringent than the bills that were being considered prior to the spring of 2006. As I will discuss below, the increased stringency of current bills can be expected to lead to higher CO₂

1		emission allowance prices. The higher forecast natural gas prices that are being
2		forecast today, as compared to the natural gas price forecasts from 2003 or 2004,
3		also can be expected to lead to higher CO ₂ emissions allowance prices.
4	Q.	Do the Synapse carbon price forecasts presented in Figures 2 through 6
5		reflect the emission reduction targets in the bills that have been introduced in
6		the current Congress?
7	A.	No. Synapse developed our price forecasts late last spring and relied upon bills
8		that had been introduced in Congress through that time. The bills that have been
9		introduced in the current US Congress generally would mandate much more
10		substantial reductions in greenhouse gas emissions than the bills that we
11		considered when we developed our carbon price forecasts. Consequently, we
12		believe that our forecasts are conservative but consistent with the climate change
13		legislation that has been introduced in the current Congress.
14	Q.	Have you seen any analyses of the CO ₂ prices that would be required to
14 15	Q.	Have you seen any analyses of the CO_2 prices that would be required to achieve the much deeper reductions in CO_2 emissions that would be
	Q.	
15	Q. A.	achieve the much deeper reductions in CO_2 emissions that would be
15 16		achieve the much deeper reductions in ${\rm CO}_2$ emissions that would be mandated under the bills currently under consideration in Congress?
15 16 17		achieve the much deeper reductions in CO ₂ emissions that would be mandated under the bills currently under consideration in Congress? Yes. An Assessment of U.S. Cap-and-Trade Proposals was recently issued by
15 16 17 18		achieve the much deeper reductions in CO ₂ emissions that would be mandated under the bills currently under consideration in Congress? Yes. An Assessment of U.S. Cap-and-Trade Proposals was recently issued by the MIT Joint Program on the Science and Policy of Global Change. This
15 16 17 18 19		achieve the much deeper reductions in CO ₂ emissions that would be mandated under the bills currently under consideration in Congress? Yes. An Assessment of U.S. Cap-and-Trade Proposals was recently issued by the MIT Joint Program on the Science and Policy of Global Change. This Assessment evaluated the impact of the greenhouse gas regulation bills that are
15 16 17 18 19 20		achieve the much deeper reductions in CO ₂ emissions that would be mandated under the bills currently under consideration in Congress? Yes. An Assessment of U.S. Cap-and-Trade Proposals was recently issued by the MIT Joint Program on the Science and Policy of Global Change. This Assessment evaluated the impact of the greenhouse gas regulation bills that are being considered in the current Congress.
15 16 17 18 19 20 21		achieve the much deeper reductions in CO ₂ emissions that would be mandated under the bills currently under consideration in Congress? Yes. An Assessment of U.S. Cap-and-Trade Proposals was recently issued by the MIT Joint Program on the Science and Policy of Global Change. This Assessment evaluated the impact of the greenhouse gas regulation bills that are being considered in the current Congress. Twenty nine scenarios were modeled in the Assessment. These scenarios reflected
15 16 17 18 19 20 21 22		achieve the much deeper reductions in CO ₂ emissions that would be mandated under the bills currently under consideration in Congress? Yes. An Assessment of U.S. Cap-and-Trade Proposals was recently issued by the MIT Joint Program on the Science and Policy of Global Change. This Assessment evaluated the impact of the greenhouse gas regulation bills that are being considered in the current Congress. Twenty nine scenarios were modeled in the Assessment. These scenarios reflected differences in such factors as emission reduction targets (that is, reduce CO ₂
15 16 17 18 19 20 21 22 23		achieve the much deeper reductions in CO ₂ emissions that would be mandated under the bills currently under consideration in Congress? Yes. An Assessment of U.S. Cap-and-Trade Proposals was recently issued by the MIT Joint Program on the Science and Policy of Global Change. This Assessment evaluated the impact of the greenhouse gas regulation bills that are being considered in the current Congress. Twenty nine scenarios were modeled in the Assessment. These scenarios reflected differences in such factors as emission reduction targets (that is, reduce CO ₂ emissions 80% from 1990 levels by 2050, reduce CO ₂ emissions 50% from 1990

1

2

3

4

5

6

7

8

9

10

11

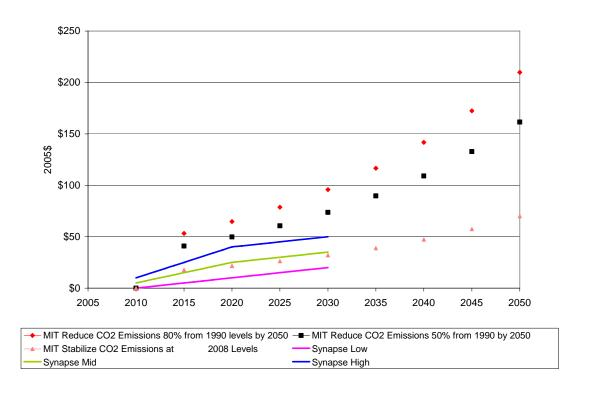
Public - Protected Materials Redacted

greenhouse gas reductions, whether there would be safety valve prices adopted as part of greenhouse gas regulations, and other factors.⁴¹

In general, the ranges of the projected CO₂ prices in these scenarios were higher than the range of CO₂ prices in the Synapse forecast. For example, twelve of the 29 scenarios modeled by MIT projected higher CO₂ prices in 2020 than the high Synapse forecast. Fourteen of the 29 scenarios (almost half) projected higher CO₂ prices in 2030 than the high Synapse forecast.

Figure 7 below compares the three Core Scenarios in the MIT *Assessment* with the Synapse CO₂ price forecasts.

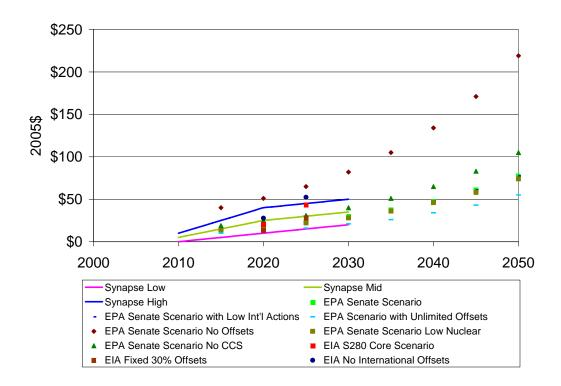
Figure 7: CO₂ Price Scenarios – Synapse and Core Scenarios in April 2007 MIT Assessment of U.S. Cap-and-Trade Proposals



The scenarios examined in the MIT *Assessment of U.S. Cap-and-Trade Proposals* are listed in Exhibit DAS-5.

- 1 Q. Have you compared the Synapse CO₂ emissions allowance price forecasts to any other assessments of current bills in Congress?
- A. Yes. Both EPA and the Energy Information Agency (EIA) of the Department of
 Energy have analyzed the impact of the current version of the McCain-Lieberman
 legislation (Senate Bill 280). Figure 8 below shows that the Synapse CO₂ price
 forecasts are consistent with the range of scenarios examined in the EPA and EIA
 assessments:

Figure 8: Synapse CO₂ Price Forecasts and Results of EPA and EIA Assessment of Current McCain Lieberman Legislation



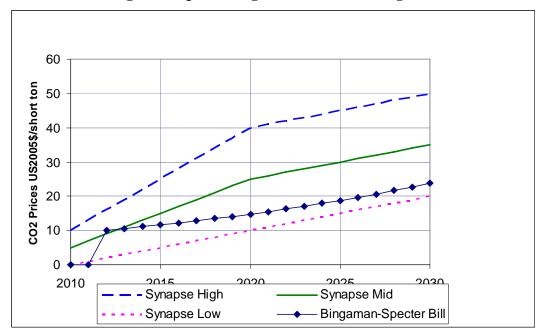
8

¹⁰

Energy Market and Economic Impacts of S. 280, the Climate Stewardship and Innovation Act of 2007, Energy Information Administration, July 2007 and EPA Analysis of the Climate Stewardship and Innovation Act of 2007, S. 280 in 110th Congress, July 16, 2007.

- 1 Q. How do the Synapse CO₂ forecasts compare to the safety valve prices in the 2 bill introduced by Senators Bingaman and Specter?
- A. As shown in Figure 9 below, the safety valve prices in the legislation introduced
 by Senators Bingaman and Specter fall between the Synapse mid and low
 forecasts.

Figure 9: Synapse CO₂ Price Forecasts and Safety Valve Prices in Bingaman-Specter Legislation in 110th Congress



8

9

10

11

12

13

14

15

16

17

6

- Q. Would it be reasonable to assume that a new supercritical coal-fired plant like the Wise County Plant will be grandfathered under federal climate change legislation or will be favored with the provision of extra CO_2 emission allowance allocations that could mitigate or offset the impact of CO_2 regulations?
- A. No. It is unclear what provisions for grandfathering existing coal plants, if any, will be adopted as part of future greenhouse gas legislation. At the same time, it is unrealistic to expect that many or all of the new coal-fired plants currently being proposed will be grandfathered because of the substantial reductions in CO₂

Public - Protected Materials Redacted

1 emissions from current levels that have to be made by 2050 just to stabilize 2 atmospheric concentrations of CO₂ at 450 ppm to 550 ppm. 3 Meeting these goals will require either a reduction in dependence on coal for 4 electricity generation or a very large investment in conversion of the current coal 5 generating fleet in the U.S. The only realistic way either of these is going to 6 happen is with a large marginal cost on greenhouse gas emissions such as a CO₂ 7 tax or higher emissions allowance prices. It is not reasonable to expect that a new 8 supercritical coal plant, like the Wise County Plant, which will substantially 9 increase the emissions of CO₂ into the atmosphere, will receive significant 10 emission allowances under any U.S. carbon regulation plan. 11 For example, the National Commission on Energy Policy has recently 12 recommended that "new coal plants built without [carbon capture and 13 sequestration] not be "grandfathered" (i.e., awarded free allowances) in any future regulatory program to limit greenhouse gas emissions."43 A report of an 14 15 interdisciplinary study at the Massachusetts Institute of Technology on *The* 16 *Future of Coal* similarly noted that: 17 There is the possibility of a perverse incentive for increased early investment in coal-fired power plants without capture, whether 18 19 SCPC or IGCC, in the expectation that the emissions from these 20 plants would potentially be "grandfathered" by the grant of free 21 CO2 allowances as part of future carbon emissions regulations and 22 that (in unregulated markets) they would also benefit from the 23 increase in electricity prices that will accompany a carbon control regime. Congress should act to close this "grandfathering" 24 loophole before it becomes a problem.⁴⁴ 25 Additionally, it has been proposed in Congress that new coal-fired plants would 26 27 be required to actually have carbon capture and sequestration technology. For 28 example, a bill by Massachusetts Senator Kerry's bill limit CO₂ emissions from

Energy Policy Recommendations to the President and the 110th Congress, National Commission

43

on Energy Policy, April 2007, at page 21. The Future of Coal, Options for a Carbon-Constrained World, an Interdisciplinary MIT Study, March 2007, at page (xiv).

Public - Protected Materials Redacted

1		new coal-fired facilities to 285 lbs/MWh. New coal-fired facilities would be
2		defined as those that begin construction on or after April 26, 2007 and would
3		certainly include the proposed Hempstead Project.
4	Q.	What is Dominion Virginia Power's position regarding the likelihood that
5		the emissions from the Wise County Plant will be grandfathered under
6		federal greenhouse gas legislation?
7	A.	The Company has refused to say what it believes concerning the likelihood that
8		the emissions from the Wise County Plant would be grandfathered. ⁴⁵
9	Q.	Is it possible that natural gas demand could be higher due to CO ₂ emission
10		regulations and, as a result, natural gas prices can be expected to be higher
11		than otherwise would be the case?
12	A.	Yes. However, the effect is very complicated and will depend on a number of
13		factors such as how much new natural gas capacity is built as a result of the
14		higher coal-plant operating costs due to the CO ₂ emission allowance prices, how
15		much additional DSM and renewable alternatives become economic and are
16		added to the U.S. system, the levels and prices of any incremental natural gas
17		imports, and changes in the dispatching of the electric system. There it is very
18		difficult to determine, at this time, the amount by which natural gas prices might
19		be raised due to CO ₂ emission regulations.
20		In general, though, I agree
21		[REDACTED]
22		46

-

Dominion Virginia Power Response to Question SELC 1-22.

Dominion Virginia Power Confidential Response to Question SELC 1-5(b), at page 26.

Q.	What are you recommendations concerning the CO ₂ prices that the
	Commission should use in evaluating Dominion Virginia Power proposed
	Wise County Plant?
A.	Given the uncertainty associated with the legislation that eventually will be
	passed by Congress, we believe that the Commission should use the wide range of
	forecasts of CO ₂ prices shown in Figure 4 above to evaluate the relative
	economics of the proposed Repowering Project.
Q.	How much additional CO ₂ would the Wise County Plant emit into the
	atmosphere?
A.	The Company has projected that the Wise County Plant will emit 5,368,678 tons
	of CO ₂ annually. ⁴⁷
Q.	What would be the annual costs of greenhouse gas regulations to the
	Company and its ratepayers under the Synapse CO ₂ price forecasts if the
	Company proceeds with its proposed the Wise County Plant?
A.	The range of the incremental annual, levelized cost to the Company and its
	ratepayers from greenhouse gas regulations would be:
	Synapse Low CO_2 Case: 5.37 million tons of $CO_2 \cdot \$8.23$ /ton = \$44 million
	Synapse Mid CO_2 Case: 5.37 million tons of $CO_2 \cdot \$19.83$ /ton = $\$106$ million
	Synapse High CO_2 Case: 5.37 million tons of $CO_2 \cdot \$31.43/ton = \169 million
4.	Dominion Virginia Power Has Not Adequately Considered The Risk Of Further Increases In The Estimated Cost Of The Wise County Plant Project
Q.	What is the currently estimated cost for The Wise County Plant?
A.	The currently estimated cost of The Wise County Plant, without AFUCD or any
	other financing costs, is \$1.62 billion. ⁴⁸
	A. Q. A. Q.

9

10

11

12

13

14

15

16

17

18

19

- Q. Is it reasonable to expect that the actual cost of the project will be higher than Dominion Virginia Power now estimates?
- A. Yes. The costs of building power plants have soared in recent years as a result of the worldwide demand for power plant design and construction resources and commodities. There is no reason to expect that plant costs will not continue to rise during the years when the detailed engineering, procurement and construction of the Wise County Plant will be underway. This is especially true given the very early stage of the engineering and procurement for the project.
 - For example, Duke Energy Carolinas' originally estimated cost for the two unit coal-fired Cliffside Project was approximately \$2 billion. In the fall of 2006, Duke announced that the cost of the project had increased by approximately 47 percent (\$1 billion). After the project had been downsized because the North Carolina Utilities Commission refused to granted a permit for two units, Duke announced that the cost of that single unit would be about \$1.53 billion, not including financing costs. In late May 2007, Duke announced that the cost of building that single unit had increased by about another 20 percent. As a result, the estimated cost of the one unit that Duke is building at Cliffside is now \$1.8 billion exclusive of financing costs. Thus, the single Cliffside unit is now expected to cost almost as much as Duke originally estimated for a two unit plant.
- Q. Did Duke explain to the North Carolina Utilities Commission the reasons for the skyrocketing cost of the Cliffside Project?
- 22 A. Yes. In testimony filed at the North Carolina Utilities Commission on November 23 29, 2006, Duke Energy Carolinas emphasized that the competition for resources 24 had had a significant impact on the costs of building new power plants. This 25 testimony was presented to explain the approximate 47 percent (\$1 billion)

Dominion Virginia Power Response to Question SELC 1-21.

Supplemental Direct Testimony of James K. Martin, at page 2, lines 5 and 6.

1

19

20

21

22

23

24

25

26

27

Public - Protected Materials Redacted

increase in the estimated cost of Duke Energy Carolinas' proposed coal-fired

- 2 Cliffside Project that the Company announced in October 2006. 3 For example, Duke Energy Carolinas explained that: 4 The costs of new power plants have escalated very rapidly. This 5 effect appears to be broad based affecting many types of power 6 plants to some degree. One key steel price index has doubled over 7 the last twelve months alone. This reflects global trends as steel is traded internationally and there is international competition among 8 9 power plant suppliers. Higher steel and other input prices broadly 10 affects power plant capital costs. A key driving force is a very 11 large boom in U.S. demand for coal power plants which in turn has 12 resulted from unexpectedly strong U.S. electricity demand growth 13 and high natural gas prices. Most integrated U.S. utilities have 14 decided to pursue coal power plants as a key component of their 15 capacity expansion plan. In addition, many foreign companies are 16 also expected to add large amounts of new coal power plant 17 capacity. This global boom is straining supply. Since coal power 18 plant equipment suppliers and bidders also supply other types of
 - Duke further noted that the actual coal power plant capital costs as reported by plants already under construction exceed government estimates of capital costs by "a wide margin (i.e., 35 to 40 percent). Additionally, current announced power plants appear to face another increase in costs (i.e., approximately 40 percent addition." Thus, according to Duke, new coal-fired power plant capital costs had increased approximately 90 to 100 percent since 2002.

plants, there is a spill over effect to other types of electric

generating plants such as combined cycle plants.⁴⁹

Q. Have other coal-fired plant projects experienced similar cost increases?

A. Yes. A large number of projects have announced significant construction cost increases over the past few years. For example, the cost of Westar's proposed coal-fired plant in Kansas, originally estimated at \$1 billion, increased by 20

-

Direct Testimony of Judah Rose for Duke Energy Carolinas, North Carolina Utilities Commission Docket No. E-7, SUB 790, at page 4, lines 2-14. Mr. Rose's testimony is available on the North Carolina Utilities Commission website.

^{50 &}lt;u>Ibid</u>, at page 6, lines 5-9, and page 12, lines 11-16.

Public - Protected Materials Redacted

1		percent to 40 percent, over just 18 months. This prompted Westar's Chief
2		Executive to warn: "When equipment and construction cost estimates grow by
3		\$200 million to \$400 million in 18 months, it's necessary to proceed with
4		caution."51 As a result, the company has suspended site selection for the coal-
5		plant and is considering other options, including building a natural gas plant, to
6		meet growing electricity demand.
7		The estimated cost of the now-cancelled Taylor Energy Center in Florida
8		increased by 25 percent, \$400 million, in just 17 months between November 2005
9		and March 2007. The estimated cost of the Big Stone II coal-fired power plant
10		project in South Dakota has increased by about 60 percent since the project was
11		first announced. Finally, the estimated cost of the Little Gypsy Repowering
12		Project (gas to coal) increased by 55 percent between announcement of the project
13		in April 2007 and the filing of a request for a license to build in July 2007.
14	Q.	What are the sources of the worldwide competition for power plant design
15		and construction resources, commodities and equipment?
16	A.	The worldwide competition is driven mainly by huge demands for power plants in
17		China and India and by a rapidly increasing demand for power plants and power
18		plant pollution control modifications in the United States required to meet SO_2
19		and NO_x emissions standards. The demand for labor and resource to rebuild the
20		Gulf Coast area after Hurricanes Katrina and Rita hit in 2005 also has contributed
21		to rising costs for construction labor and materials.

 $http://www.westarenergy.com/corp_com/corpcomm.nsf/F6BE1277A768F0E4862572690055581C/\$file/122806\%20coal\%20plant\%20final2.pdf.$

⁵¹ Available at

Public - Protected Materials Redacted Is it commonly accepted that domestic United States and worldwide

1	Q.	is it commonly accepted that domestic United States and worldwide
2		competition for power plant design and construction resources, commodities
3		and manufacturing have led to these significant increases in power plant
4		construction costs in recent years?
5	A.	Yes. A wide range of energy, construction and financial industry studies have
6		identified the worldwide competition for power plant resources as the driving
7		force for the skyrocketing construction costs.
8		For example, a June 2007 report by Standard & Poor's, Increasing Construction
9		Costs Could Hamper U.S. Utilities' Plan to Build New Power Generation, has
10		noted that:
111 112 113 114 115 116 117 118 119 120 221 222 223 224		As a result of declining reserve margins in some U.S. regions brought about by a sustained growth of the economy, the domestic power industry is in the midst of an expansion. Standing in the way are capital costs of new generation that have risen substantially over the past three years. Cost pressures have been caused by demands of global infrastructure expansion. In the domestic power industry, cost pressures have arisen from higher demand for pollution control equipment, expansion of the transmission grid, and new generation. While the industry has experienced buildout cycles in the past, what makes the current environment different is the supply-side resource challenges faced by the construction industry. A confluence of resource limitations have contributed, which Standard & Poors' Rating Services broadly classifies under the following categories
25		 Global demand for commodities
26		 Material and equipment supply
27		 Relative inexperience of new labor force, and
28		 Contractor availability
29 30 31 32 33 34 35		The power industry has seen capital costs for new generation climb by more than 50% in the past three years, with more than 70% of this increase resulting from engineering, procurement and construction (EPC) costs. Continuing demand, both domestic and international, for EPC services will likely keep costs at elevated levels. As a result, it is possible that with declining reserve margins, utilities could end up building generation at a time when

Public - Protected Materials Redacted

labor and materials shortages cause capital costs to rise, well north 1 2 of \$2,500 per kW for supercritical coal plants and approaching 3 \$1,000 per kW for combined-cycle gas turbines (CCGT). In a 4 separate yet key point, as capital costs rise, energy efficiency and 5 demand side management already important from a climate change perspective, become even more crucial as any reduction in demand 6 will mean lower requirements for new capacity.⁵² 7 8 More recently, the president of the Siemens Power Generation Group told the New York Times that "There's real sticker shock out there." 53 He also estimated 9 that in the last 18 months, the price of a coal-fired power plant has risen 25 to 30 10 11 percent. 12 A September 2007 report on Rising Utility Construction Costs prepared by the 13 Brattle Group for the EDISON Foundation similarly concluded that: 14 Construction costs for electric utility investments have risen 15 sharply over the past several years, due to factors beyond the 16 industry's control. Increased prices for material and manufactured 17 components, rising wages, and a tighter market for construction 18 project management services have contributed to an across-the-19 board increase in the costs of investing in utility infrastructure. 20 These higher costs show no immediate signs of abating.⁵⁴ 21 The report further found that: 22 Dramatically increased raw materials prices (e.g., steel, cement) have 23 increased construction cost directly and indirectly through the higher cost 24 of manufactured components common in utility infrastructure projects. 25 These cost increases have primarily been due to high global demand for 26 commodities and manufactured goods, higher production and 27 transportation costs (in part owing to high fuel prices), and a weakening 28 U.S. dollar. 29 Increased labor costs are a smaller contributor to increased utility 30 construction costs, although that contribution may rise in the future as

Increasing Construction Costs Could Hamper U.S. Utilities' Plans to Build New Power Generation, Standard & Poor's Rating Services, June 12, 2007, at page 1. A copy of this report is included in Exhibit DAS-6.

[&]quot;Costs Surge for Building Power Plants, *New York Times*, July 10, 2007.

Rising Utility Construction Costs: Sources and Impacts, prepared by The Brattle Group for the EDISON Foundation, September 2007, at page 31. A copy of this report is attached as Exhibit DAS-7.

large construction projects across the country raise the demand for specialized and skilled labor over current or project supply. There also is a growing backlog of project contracts at large engineering, procurement and construction (EPC) firms, and construction management bids have begun to rise as a result. Although it is not possible to quantify the impact on future project bids by EPC, it is reasonable to assume that bids will become less cost-competitive as new construction projects are added to the queue.

- The price increases experienced over the past several years have affected all electric sector investment costs. In the generation sector, all technologies have experienced substantial cost increases in the past three years, from coal plants to windpower projects.... As a result of these cost increases, the levelized capital cost component of baseload coal and nuclear plants has risen by \$20/MWh or more substantially narrowing coal's overall cost advantages over natural gas-fired combined-cycle plants and thus limiting some of the cost-reduction benefits expected from expanding the solid-fuel fleet.
- The rapid increases experienced in utility construction costs have raised the price of recently completed infrastructure projects, but the impact has been mitigated somewhat to the extent that construction or materials acquisition preceded the most recent price increases. The impact of rising costs has a more dramatic impact on the estimated cost of proposed utility infrastructure projects, which fully incorporates recent price trends. This has raised significant concerns that the next wave of utility investments may be imperiled by the high cost environment. These rising construction costs have also motivated utilities and regulators to more actively pursue energy efficiency and demand response initiatives to reduce the future rate impacts on consumers. 55
- Q. Is it reasonable to expect that these same factors will lead to construction delays as well as rising costs?
- 31 A. Yes.

- Q. Doe the current Wise County Plant cost estimate include a contingency to reflect possible future cost increases?
- 34 A. Yes. According to Company witness Martin's Attachment JKM-5, the current 35 plant cost estimate includes an [REDACTED] contingency. As I have

-

^{55 &}lt;u>Id</u>, at pages 1-3.

1		Public - Protected Materials Redacted
1		discussed above, this is [REDACTED] than the cost increases that have been
2		incurred in recent years at other coal-fired power plant projects.
3	Q.	What is the current status of contracting and procurement for the Wise
4		County Plant?
5	A.	It appears from Mr. Martin's Supplemental Direct Testimony that none of the
6		major contracts for the Wise County Plant have been let. Thus, the extremely
7		early status of contracting and procurement render the project very susceptible to
8		cost increases and construction delays.
9	Q.	Has Dominion Virginia Power reflected the potential for a schedule delay as
10		a result of the increased competition for power plant design and construction
11		resources, commodities and manufacturing capacity?
12	A.	No.
13	Q.	Is it your testimony that Dominion Virginia Power should change its current
13 14	Q.	Is it your testimony that Dominion Virginia Power should change its current cost estimate for the Wise County Plant?
	Q. A.	·
14		cost estimate for the Wise County Plant?
14 15		cost estimate for the Wise County Plant? Not necessarily. However, in order to evaluate the risks of continuing with the
141516		cost estimate for the Wise County Plant? Not necessarily. However, in order to evaluate the risks of continuing with the proposed project, Dominion Virginia Power should have prepared sensitivity
14151617		cost estimate for the Wise County Plant? Not necessarily. However, in order to evaluate the risks of continuing with the proposed project, Dominion Virginia Power should have prepared sensitivity studies that examined the relative economics of the Wise County Plant against
14 15 16 17 18		cost estimate for the Wise County Plant? Not necessarily. However, in order to evaluate the risks of continuing with the proposed project, Dominion Virginia Power should have prepared sensitivity studies that examined the relative economics of the Wise County Plant against alternatives assuming that the capital cost of the project is substantially higher
14 15 16 17 18 19		cost estimate for the Wise County Plant? Not necessarily. However, in order to evaluate the risks of continuing with the proposed project, Dominion Virginia Power should have prepared sensitivity studies that examined the relative economics of the Wise County Plant against alternatives assuming that the capital cost of the project is substantially higher than the Company now estimates. For example, in its economic analyses,
14 15 16 17 18 19 20		cost estimate for the Wise County Plant? Not necessarily. However, in order to evaluate the risks of continuing with the proposed project, Dominion Virginia Power should have prepared sensitivity studies that examined the relative economics of the Wise County Plant against alternatives assuming that the capital cost of the project is substantially higher than the Company now estimates. For example, in its economic analyses, Dominion Virginia Power should have prepared sensitivity analyses that reflected
14 15 16 17 18 19 20 21		cost estimate for the Wise County Plant? Not necessarily. However, in order to evaluate the risks of continuing with the proposed project, Dominion Virginia Power should have prepared sensitivity studies that examined the relative economics of the Wise County Plant against alternatives assuming that the capital cost of the project is substantially higher than the Company now estimates. For example, in its economic analyses, Dominion Virginia Power should have prepared sensitivity analyses that reflected capital costs 20 percent and 40 percent higher than its current estimated cost for
14 15 16 17 18 19 20 21 22		cost estimate for the Wise County Plant? Not necessarily. However, in order to evaluate the risks of continuing with the proposed project, Dominion Virginia Power should have prepared sensitivity studies that examined the relative economics of the Wise County Plant against alternatives assuming that the capital cost of the project is substantially higher than the Company now estimates. For example, in its economic analyses, Dominion Virginia Power should have prepared sensitivity analyses that reflected capital costs 20 percent and 40 percent higher than its current estimated cost for the Wise County Plant. It is not unreasonable to expect such additional cost

1	Q.	Is it reasonable to expect that these same current market conditions also will
2		lead to increases in the estimated costs of other supply-side alternatives such
3		as natural gas-fired or wind facilities?
4	A.	Yes.
5	Q.	What impact would higher coal-plant capital costs have on the relative
6		economics of energy efficiency as compared to the Wise County Plant?
7	A.	I have seen no evidence that the same worldwide demand for power plant
8		resources has led to significant increase in the costs of energy efficiency
9		measures. Therefore, it is reasonable to expect that higher coal-plant capital costs
10		increase the relative economics and attractiveness of energy efficiency.
11 12 13	5.	The Company's Economic Analyses Do Not Show That The Proposed Wise County Plant Would Provide Power At A Reasonable Price
14	Q.	In your experience, what evidence do electric utility companies typically
15		submit in cases where they are seeking to justify the addition of new baseload
16		generating facilities?
17	A.	Electric utility companies typically provide economic and system modeling
18		analyses that compare resource plans that include a range of supply side options
19		and, with increasing frequently, companies are now including demand side
20		options, as well, in their resource planning. These studies project the costs and
21		benefits of the various supply and demand side alternatives for decades into the
22		future. They are used to examine whether the proposed generation facility is a
23		component of a least cost expansion plan. A standard approach is to calculate and
24		compare the net and cumulative present values of the various alternatives.
25		In addition to base case studies, prudent utility economic and system modeling
26		analyses also present a wide range of sensitivity analyses that examine the impact
27		of changes in key input assumptions, such as capital costs and fuel costs, on the
28		relative costs and benefits of alternative resource plans and options. As I

Public - Protected Materials Redacted

discussed earlier, prudent and reasonable planning also requires that future CO₂
prices be reflected in resource planning.

- Q. Has Dominion Virginia Power provided these types of economic and system
 modeling analyses in support of its proposed Wise County Plant?
- A. No. The Company has only provided general statements in its testimony and
 limited economic comparisons between the proposed plant and buying capacity
 and energy from the market for the next sixty years.
- Q. Has the Company provided any evidence that the proposed Wise County
 Plant is part of or is compatible with a least cost generation expansion plan?
- 10 A. No. The Staff directly asked Dominion Virginia Power "Has the Company conducted <u>any</u> analysis (system optimization, production costing simulation, etc.)
 12 of whether the proposed unit is compatible with a least cost generation expansion plan? If so, provide a summary of the results of all such studies." (Emphasis in original)

Instead of providing the requested analyses, the Company referenced and repeated general statements in its testimony about the need for additional capacity, the search for alternative sites, etc., and referenced a number of other data request responses that had provided the results of its comparison of the cost of generating power at the Wise County Plant with the cost of buying power from the market.⁵⁷ However, Dominion Virginia Power did not cite to any studies that showed that the Wise County Plant was part of or compatible with a least cost generation expansion plan. This suggests that the Company could not cite to any such analyses because it has not prepared as part of its resource planning the system optimization or production costing simulation studies that would identify such a least cost expansion plan. It certainly has not provided the results of any such studies in any of the data request responses that we have reviewed.

-

15

16

17

18

19

20

21

22

23

24

25

Ouestion Staff 1-7.

Dominion Virginia Power Response to Question Staff 1-7.

Public - Protected Materials Redacted

- Q. Has Dominion Virginia Power compared the cost of generating power at the proposed Wise County Plant, using its preferred CFB technology, with the cost of generating power at a new natural gas-fired facility?
- A. No.⁵⁸ The only economic analyses provided by the Company either compared the cost of generating power at a CFB at the Wise County site with other coal-fired options or with buying power from the market. The Company did not examine the relative economic costs and benefits of building a new gas-fired combustion turbine or combined-cycle facility instead of the Wise County Plant.
- 9 Q. Do you have any comments regarding Company witness Hilton's answer to 10 the question in his Supplemental Direct Testimony "Wouldn't gas facilities 11 be cheaper to building than the coal plant?",59
- 12 A. Yes. The point is not merely whether it would be cheaper to build a natural gas-13 fired facility. The analysis that Dominion Virginia Power should have conducted 14 would have been to compare the life cycle costs of coal-fired and natural gas-fired 15 facilities within the context of system modeling analyses. However, the Company 16 has not presented the results of any long-term economic comparisons or modeling 17 analyses of generation expansion plans that contain natural gas or coal-fired 18 power plants. Such analyses also could examine the significance of any projected 19 volatility in gas or coal prices and the impact of federal regulation of greenhouse 20 gas emissions.
- Q. Has the Company compared the cost of generating power at the proposed Wise County Plant, using CFB technology, with the cost of implementing energy efficiency or demand-side management measures?
- 24 A. No.

-

Dominion Virginia Power Response to Question SELC 1-37.d.

Supplemental Direct Testimony of E. Paul Hilton, at page 4, line 8.

Public - Protected Materials Redacted

1 Q. What explanation has Dominion Virginia Power provided for not comparing 2 the cost of generating power at the proposed Wise County Plant, using CFB 3 technology, with the cost of implementing energy efficiency or demand-side 4 management measures? 5 A. The Company has claimed that "Demand side management and energy efficiency 6 address and mitigate peaking demand, and the current project is needed to provide base load supply."60 7 8 Is this a credible explanation? Q. 9 A. No. Reducing overall energy usage through efficiency measures and programs 10 can offset or eliminate the need for and the economics of proposed baseload 11 generating facilities. Perhaps Dominion Virginia Power misstated its position on 12 energy efficiency. It is hard to believe that in 2007 a utility believes energy 13 efficiency measures only address reduction of peak demands. 14 Even if demand side management or energy efficiencies cannot, on their own, 15 replace a new baseload generating facility in the short term, they can be expected 16 to affect the relative economics, need for and timing of the addition of new 17 baseload plants, especially where they are considered as part of a portfolio of 18 alternatives that also would include renewable resources and, if necessary, some 19 gas-fired capacity. 20 Q. Did Dominion Virginia Power compare the cost of generating power at the 21 proposed Wise County Plant, using CFB technology, with the cost of 22 generating power at renewable resources? No.61 23 A.

Dominion Virginia Power Response to Question SELC 1-37.e.

Dominion Virginia Power Response to Question SELC 1-37.d.

1	Q.	Does the discussion in Company witness Martin's Direct Testimony show
2		that the proposed Wise County provides baseload power at a reasonable
3		price or provides any economic benefits for the customers of Dominion
4		Virginia Power? ⁶²
5	A.	No. The discussion in Mr. Martin's testimony is critically flawed and biased in
6		favor of the Wise County Plant in a number of ways.
7		First, Mr. Martin does not show that buying capacity and energy from the market
8		would be a lower cost option for ratepayers than other available alternatives such
9		as building a new gas-fired unit, building or buying power from renewable
10		resources, implementing demand side management or energy efficiency measures
11		or some combination of these options. In other words, there may be more
12		economic options for the Company than either building the Wise County Plant or
13		buying power from the market for the next 60 years.
14		Second, Mr. Martin only discusses the comparison between the Wise County
15		Plant and buying power from the market in nominal dollars. He does not compare
16		the life cycle costs of the two options in present value dollars. This ignores the
17		potential impact of the timing of the costs and benefits of each option.
18		This is a significant flaw because internal Company reports reveal that Dominion
19		Virginia Power expects to
20		[REDACTED]
21		⁶³ These costs would be incurred before the Company would have to buy power
22		from the market in place of any power that would be generated at the Wise
23		County Plant. Thus, these costs would have a significant impact in a present value
24		analysis because they would be discounted less than power supply costs incurred
25		in subsequent years after the plant enters commercial service.

Direct Testimony of James K. Martin, at page 11, line 1, through page 12, line 6.

Dominion Virginia Power Southwest Virginia Project: Investment Review Committee, April 13, 2007, at page 11, provided in Response to Question SELC 1-5.

Public - Protected Materials Redacted

1		Third, Mr. Martin's analysis does not include any CO ₂ costs that reflect the
2		impact of federal regulation of greenhouse gas emissions. Nor, in the alternative,
3		do the all-in costs for the Wise County Plant in the Company's study reflect any
4		costs of adding or operating carbon capture or sequestration equipment. ⁶⁴ It also
5		appears that Mr. Martin did not include the costs of buying any NO_x or SO_2
6		allowances in the his projected costs of power from the Plant.
7		Thus, the Company's economic analysis understates the cost of the Wise County
8		Plant because it does not consider all of the costs of generating power. It also
9		understates the cost of the Wise County Plant because its does not discount the
10		costs of both options to present year dollars.
11	Q.	Do you have any comment on the claim by Mr. Martin that if market prices
12		escalate at only 3 percent per year, the market cost for energy and capacity
13		would exceed the all-in cost of the Project around its 6 th year of operation? ⁶⁵
14	A.	Yes. This comment may be technically correct but also is misleading because it
15		does not reflect the [REDACTED] that the Company's customers
16		would pay prior to the project's in-service date. When the cumulative net present
17		value of the two options (that is Wise County versus buying power from the
18		market) are compared, the analysis shows that the Wise County Plant would be
19		[REDACTED]
20		. However, as shown in Figure 10, the analysis also reveals that the
21		Wise County Plant would be the more expensive option, on a cumulative net
22		present value basis, for the first 40 years, that is, through the year 2048. In other
23		words, the year 2048 is the break-even year between the two options.

Direct Testimony of James K. Martin, at page 12, lines 1-4.

-

Dominion Virginia Power Responses to Questions AG 1-13 and AG 1-14.

5

6

15

Public - Protected Materials Redacted

Figure 10: Cumulative Present Value Difference Between the Cost of
Generating Power and Buying Capacity and Energy from the
Market – Based on Example in Company Witness Martin's
Testimony [CONFIDENTIAL]

7 This figure shows that the cost of generating power at the proposed Wise County 8 Plant would be more expensive through the year 2048, on a cumulative present 9 value basis, than buying capacity and energy from the market, using the cost 10 figures from Company witness Martin's Direct Testimony. In fact, the 11 Company's customers would pay an [REDACTED] 12 at which time the annual cost of generating power at 13 the Plant would become less expensive than the annual cost of buying power from 14 the market. Consequently, in this example, Dominion Virginia Power's

customers would pay significantly higher rates in the near future in the hope that

Public - Protected Materials Redacted

		Fublic - Frotected Waterials Redacted
1		the Plant will produce some cumulative present value economic benefit in the
2		distant future, after the year 2048.66
3	Q.	But doesn't this example show that building the Wise County Plant will be
4		the less expensive option overall?
5	A.	No. These figures reflect the Company's all-in costs of the Wise County Plant
6		which do not include any CO_2 costs or any costs of purchasing NO_x or SO_2
7		emissions allowances. Including these costs would substantially reduce, or even
8		eliminate altogether, the cumulative cost advantage shown for the Wise County
9		Plant in Figure 10.
10	Q.	Just to be clear, are you recommending that the Company not build the
11		proposed Wise County Plant and instead rely on buying capacity and energy
12		from the market for the next 60 years?
13	A.	No. I think that it would not be prudent to attempt to rely on the market for the
14		next 60 years in place of implementing supply or demand side alternatives. This is
15		just an illustration of the weaknesses in Company's claim that generating power a
16		the Wise County Plant would be less expensive than buying power from the
17		market. Instead, I believe that the Company should be required to analyze, on a
18		net and cumulative present value basis, the relative costs of system plans that
19		include generating power at the Wise County Plant versus alternative plans that
20		include renewable resources, energy efficiency and some natural gas-fired
21		capacity.
22	Q.	Does the Company's 2005 site development review and comparative
23		technology analysis show that the Wise County Plant is compatible with a
24		least cost generation expansion plan?
25	A.	No. That 2005 analysis only examined the levelized costs of a number of
26		alternative coal-fired power plants.

This calculations for this illustration are presented in Confidential Exhibit DAS-8.

Page 58

Public - Protected Materials Redacted Adding The Wise County Plant Would Not Increase the Diversity in 1 6. 2 **Dominion Virginia Power's Generation Supply** 3 Q. Is supply diversity an issue that the Commission should consider as it evaluates Dominion Virginia Power proposed Wise County Plant? 4 5 A. Yes. I think supply diversity is a very important consideration. Reducing the 6 Company's current heavy dependence on fossil-fired generation, especially coal-7 fired power, and moving towards greater use of renewable resources and energy 8 efficiency, should be a major goal given the threat posed by global climate change 9 and the inevitability of federal regulation of greenhouse gas emissions in the near future. Building the Wise County Plant would be a step in the wrong direction. 10 11 How dependent is the Company on fossil-fired generation at this time? Q. 12 A. In 2006, Dominion Virginia Power generated 51 percent of its own generation at 13 coal-fired power plants.⁶⁷ Another six percent was generated at natural gas-fired 14 facilities. One percent was produced at oil-fired plants. 15 Q. Will the addition of the Wise County Plant enable Dominion Virginia Power 16 to further diversify its fuel mix, as Company witness Hilton has claimed? 17 A. 18 19 [REDACTED] 20 21 22

Dominion Virginia Power Response to Interrogatory Question No. SELC 1-6.

Public - Protected Materials Redacted

- Q. Is considering a the amount of gas-fired capacity in the Company's generation
 mix the appropriate way to evaluate its fuel diversity?
- A. No. It is necessary to look at the MWh of power generated using each fuel because the issue of fuel diversity is a matter of the amount of each type of fuel that the company burns, and the cost consequences of burning that fuel. Simply looking at its capacity mix does not offer any information about the utilization of that capacity.
- Q. Do you have any comment on Dominion Virginia Power witness Hilton's
 claim that the Company already has considerable amount of gas generation
 in its fleet?⁶⁸
- 11 A. Yes. As noted about, in 2006, only six percent of the generation at the Company's
 12 own facilities was produced by natural gas-fired facilities. This is not a significant
 13 dependence on natural gas. The Company generates only one percent of its power
 14 at its oil-fired facilities. This also is not a significant dependence on oil.
- 15 Q. Do you agree with Mr. Hilton that the prices of natural gas supplies are volatile?⁶⁹
- 17 A. Yes. However, the risk that the prices of gas supplies will be volatile must be
 18 balanced against the potential risks of federal greenhouse gas regulations and
 19 coal-fired power plant construction cost increases. There are risks associated with
 20 all options. That is why those risks are considered and evaluated during prudent a
 21 resource planning process. Unfortunately, as I will explain later, there is no
 22 evidence that Dominion Virginia Power has performed such prudent resource
 23 planning with regard to the Wise County Plant.

⁶⁹ <u>Id</u>, at page 4, lines 14-17.

_

Supplemental Direct Testimony of E. Paul Hilton, at page 4, line 12.

Public - Protected Materials Redacted

1 Q. Is fuel diversity a broader issue than merely deciding whether to build a coal-2 or gas-fired generating unit? 3 A. Yes, it should be. Implementing demand side management programs and building 4 or buying power from low carbon-emitting renewable resource facilities also 5 would increase a company's supply diversity. Investments in demand side 6 management and renewable resources would provide real benefits in terms of 7 supply diversity by reducing Dominion Virginia Power's dependency on coal, gas 8 and oil. 9 Q. Do you have any comment on Mr. Hilton's testimony concerning the 10 desirability of having a balanced and flexible portfolio of resources to meet customer needs?⁷⁰ 11 12 A. Yes. The Company already produces 51 percent of the generation at its own 13 facilities at coal-fired power plants. Adding more coal-fired generation does not 14 make this supply mix more balanced and flexible, especially considering the risks 15 and potential costs associated with federal regulation of greenhouse gas 16 emissions. 17 On the other hand, adding renewable resources and reducing system demands 18 and energy usage through demand side management and energy efficiency 19 measures would increase Dominion Virginia Power's supply diversity. Indeed, 20 adding more gas-fired capacity instead of new coal-fired generation might make 21 economic sense especially if it is included as part of a least cost plan adding more 22 renewable resources, demand side management and energy efficiency. 23 Unfortunately, Dominion Virginia Power has not examined the relative 24 economics of any of these alternatives to the Wise County Plant.

Supplemental Direct Testimony of E. Paul Hilton, at page 4, lines 10 through 12.

1 2 3 4	7.	The Commission Should Not Grant Dominion Virginia Power An Additional 200 Basis Points On Its Return On Equity On The Basis Of The Claim That Wise County Would Be A Carbon Capture Compatible Power Plant.
5	Q.	Should the Commission grant Dominion Virginia Power an additional 100 or
6		200 basis points on its return on equity because it has proposed to build a
7		clean coal, carbon capture compatible plant in Southwest Virginia?
8	A.	No. The Company is proposing to build a state-of-the-art plant with what appear
9		to be BACT controls for the current criteria pollutants. That is to be expected.
10		However, Dominion Virginia Power has not taken any significant steps in the
11		design of the proposed Wise County Plant with regard to carbon capture and
12		sequestration other than to reserve space for the possible future addition of
13		currently unknown equipment. Moreover, the Company has not expressed a
14		willingness or intention to bear any risks associated with the decision to pursue
15		building a CFB facility in Wise County. Therefore, there is no basis for granting
16		the Company a higher return on equity on its investment.
17	Q.	What actions has Dominion Virginia Power taken with regard to making the
18		proposed Wise County Plant carbon capture compatible?
19	A.	We asked the Company a number of questions regarding its claim that the Wise
20		County Plant will be carbon capture compatible:
21 22 23		■ SELC 1-14: Please provide copies of any assessments of the potential to sequester, either at the site of the proposed Wise County plant or any other location(s), the CO ₂ that will be produced at the proposed plant.
24 25 26		■ SELC 1-15: Please describe and provide the documentation associated with any plan by Dominion Virginia Power to capture and sequester the CO ₂ that will be produced at the proposed Wise County plant.
27 28 29 30		• SELC 1-16: Please state whether any equipment for carbon capture and sequestration has been included in the design for the proposed Wise County plan. If the answer is yes, please identify the equipment and its cost.
31 32		 SELC 1-17: Please state whether the design for the proposed Wise County plant otherwise allows for the installation and operation of

28

29

30

31

32

33

34

35

36

37

38

39

Public - Protected Materials Redacted

1 equipment for carbon capture and sequestration. If the answer is ves, 2 please identify each way in which the design allows for the installation 3 and operation of equipment for carbon capture and sequestration. 4 Please provide copies of any assessments or estimates, SELC 1-18: 5 prepared by or for Dominion Virginia Power or any affiliated company, of the potential costs of retrofitting the proposed Wise County plant for 6 7 carbon capture and sequestration equipment, if and when that technology 8 becomes commercially viable for CFB. 9 SELC 1-19: Please provide copies of any assessments or estimates, 10 prepared by or for Dominion Virginia Power or any affiliated company, 11 which have addressed or examined the operating costs and/or the 12 performance penalties that can be expected to be experienced as a result of 13 the addition and use of carbon capture and sequestration equipment. 14 Reference paragraph 7 of the Application. Identify each 15 way in which the site for the Wise County plant has been designed to 16 accommodate future installation of carbon capture technology and provide 17 the documents associated with those design features. 18 SELC 1-36.a: Specify all of the steps that the Company has made to make 19 [the Wise County plant] compatible with anticipated, future carbon 20 capture technology. 21 In response to Question SELC 1-14 the Company provide the following narrative 22 paragraph and a single presentation that offered no information on the specific 23 design of the Wise County Plant. The responses to all of the other Questions 24 merely referred to the response to Question SELC 1-14: 25 As stated in my Direct Testimony of July 13, 2007, carbon capture 26 technology is not commercially viable or available at the present 27

As stated in my Direct Testimony of July 13, 2007, carbon capture technology is not commercially viable or available at the present time. The Company has taken steps to make the Plant highly efficient and compatible with anticipated, future carbon capture technology. The Virginia City Site has adequate space for the future deployment of such technology. The Plant design has a designated area of sufficient size based on conceptual carbon capture equipment to allow the flue gases to be processed for carbon capture. In addition, the Plant is located in a region which is being studied by others as a viable location for future carbon sequestration. The Company is part of a consortium testing the viability of carbon storage at locations in Southwest Virginia.... The Department of Energy is considering an application from the consortium for a Southwest Virginia test site. Additionally, the Company is continuing to follow the evolution of technology that

Public - Protected Materials Redacted

1 2		will allow carbon capture technology to become commercially viable in the future. ⁷¹
3		Thus, the Company:
4		 Has proposed to build a state-of-the art coal-fired power plant
5 6		 Has set aside space for currently uncertain carbon capture and sequestration technology
7		 Has sited the plant in Southwest Virginia
8 9		 Is part of a consortium testing the viability of carbon storage at locations in Southwest Virginia
10		 Is following the evolution of carbon capture and sequestration technology
11		While these are commendable actions, they hardly seem to justify the receipt of
12		an additional 100 or 200 basis points on return on equity.
13	Q.	Other than estimating the cost of building the Plant as \$1.62 billion, has the
14		Company estimated what the cost of any of the steps to make the Wise
15		County Plant carbon capture compatible?
16	A.	No.
17	Q.	Has the Company offered to pay of the costs of any of these steps to make the
18		Wise County Plant carbon capture compatible?
19	A.	Not that I have seen. Presumably, the Company's customers will be asked to pay
20		the costs associated with each of these steps to make the Wise County Plant
21		carbon capture compatible.

Dominion Virginia Power Response to Question SELC 1-14.

Public - Protected Materials Redacted

1	Q.	Did the Company's Attachment to its response to Question SELC 1-14
2		provide any other significant information about design features that are
3		being included to make the Wise County Plant carbon capture compatible?
4	A.	The Attachment provided background information about efforts to study carbon
5		sequestration, research efforts and the opportunities for a partnership among
6		Dominion, the Virginia Center for Coal and Energy Research and Virginia Tech.
7	Q.	Has the Company identified any features of associated with a circulating
8		fluid bed design that make the Wise County Plant more carbon capture
9		compatible than other power plant designs?
10	A.	No. ⁷²
11	Q.	Has Dominion Virginia Power expressed a willingness to bear any risks
12		associated with the success or failure of the development of commercially
13		viable carbon capture and sequestration technology for the Wise County
14		Plant?
15	A.	I am not aware of any risks associated with the success of failure of the
16		development of carbon capture and sequestration technology that Dominion
17		Virginia Power has offered to bear. Unless the Company offers to bear the risks
18		associated with building the Wise County Plant or the Commission requires that it
19		do so, ratepayers will be asked to bear all of the following costs:
20 21		 Dominion Virginia Power's share of costs of studying and developing future carbon capture and sequestration technology.
22 23 24		■ The costs of buying any allowances for the CO ₂ emissions from the Wise County Plant that would be required until carbon capture and sequestration technology becomes commercially viable.
25 26		 The costs of installing and operating carbon capture and sequestration technology at the Wise County Plant.

Page 65

Dominion Virginia Power Response to Question Staff 1-2.

1 2 3		■ The costs of buying allowances for the CO ₂ emissions from the Wise County Plant if carbon capture and sequestration does not prove to be technically or commercially viable at the plant.
4		It is not equitable that ratepayers also be required to pay the Company an
5		additional 100 or 200 basis points on return on equity in addition to being asked
6		to bear all of the risk and, potentially, all of these costs. Thus, the Commission
7		should deny Dominion Virginia Power's request for any additional return on
8		equity.
9	Q.	Does this conclude your testimony?
10	A.	Yes.
11		
12		
13		
14		
15		
16		
17		
18		
19		
20		
21		
22		
23		
24		